

Technology Selection - and Buyer's Guide For Public Domain Handpumps for Drinking Water



Development

Vadianstrasse 42 CH-9000 St.Gallen, Switzerland

phone: +41 (0)71 228 54 54 54 fax: +41 (0)71 228 54 55 email: karl.erpf@skat.ch web: www.skat.ch



Resource Centre for Development

Buyer's - and technology selection Guide for

Public Domain Handpumps for Drinking Water

Introduction

This document contains information on the Public Domain Handpumps available on the market and is intended to give assistance to all those, who are evaluating or intending to procure handpumps.

Included is condensed information on the different handpump types as there are:

- a) Extracts of the specifications
- b) Existing options
- c) Information on supporting documents

Included in this document are the following handpump types:

Suction Pumps for Shallow Wells, No.6 Handpump, India

Direct Action Pumps for Shallow and Medium Wells,

Malda Pump, Malawi Maya-Yaku Pump, Bolivia Tara Pump, India

Rotary Pumps for Shallow, Medium and Deep Wells,

Rope Pump, Madagascar Rope Pump, Nicaragua

Lever operated Pumps for Medium and Deep Wells,

Jibon Pump, Bangladesh Walimi Pump, Tanzania India Mark II Pump India Mark III Pump U3M Pump, Uganda Afridev Handpump Bush Pump, Zimbabwe

Lever operated Pumps for Extra Deep Wells,

India Mark II Extra Deep Well Afridev Deep Well Pump with Bottom Support

This SKAT-HTN document is accessible in the following forms:

- a) ordered as a "Hard copy"
- b) ordered as a Compact Disk (CD)
- c) downloaded directly from the SKAT-HTN Homepage

Contents

C	verview on the operation depths	of various Public Domain Handpumps	4
E	.) Suction Pumps for Sha xtracts of: o.6 Handpump, India		5
E N T	xtracts of: lalda Pump, Malawi laya-Yaku Pump, Bolivia ara Pump, India		
E R	xtracts of:	ow, Medium and Deep Wells 2 2	
E J V Ir Ir A	Valimi Pump, Tanzania ndia Mark II Pump ndia Mark III Pump I3M Pump, Uganda fridev Handpump	\$ for Medium and Deep Wells	1 6 1 6 2
E Ir	.) Lever operated Pump xtracts of: ndia Mark II Extra Deep Well fridev Deep Well Pump with Bott	6	
Appen	dix Iorder Form for Publications	7	0
Appen		7	3
A	ddresses for ordering Publicatior	ns .	

Opera	Operation depths of the various Public Domain handpump types															
well	maximal water lift	No. 6 Handpump, India	Malda Pump, Malawi	Maya-Yaku Pump, Bolivia	Tara Pump, India	Jibon Pump, Bangladesh	Rope Pump, Madagascar	Rope Pump, Nicaragua	Walimi Pump, Tanzania	India Mark II Pump	India Mark III Pump	U3M Pump, Uganda	Afridev Handpump	Bush Pump, Zimbabwe	India Mark II Extre Deep Well	Afridev with Bottom Support
Shallow well Medium well	0 m 2 m 4 m 6 m 8 m 10 m 12 m															
Deep well	16 m 18 m 20 m 22 m 24 m 26 m 28 m 30 m 32 m 34 m 36 m 38 m 40 m 42 m															
Extra deep well	46 m 48 m 50 m 52 m 54 m 56 m 58 m 60 m 62 m 64 m 66 m 70 m 72 m 74 m 76 m 78 m 80 m 82 m 84 m 86 m 90 m 90 m 91 m 92 m 93 m 94 m 96 m															

1.) Suction Pumps for Shallow Wells

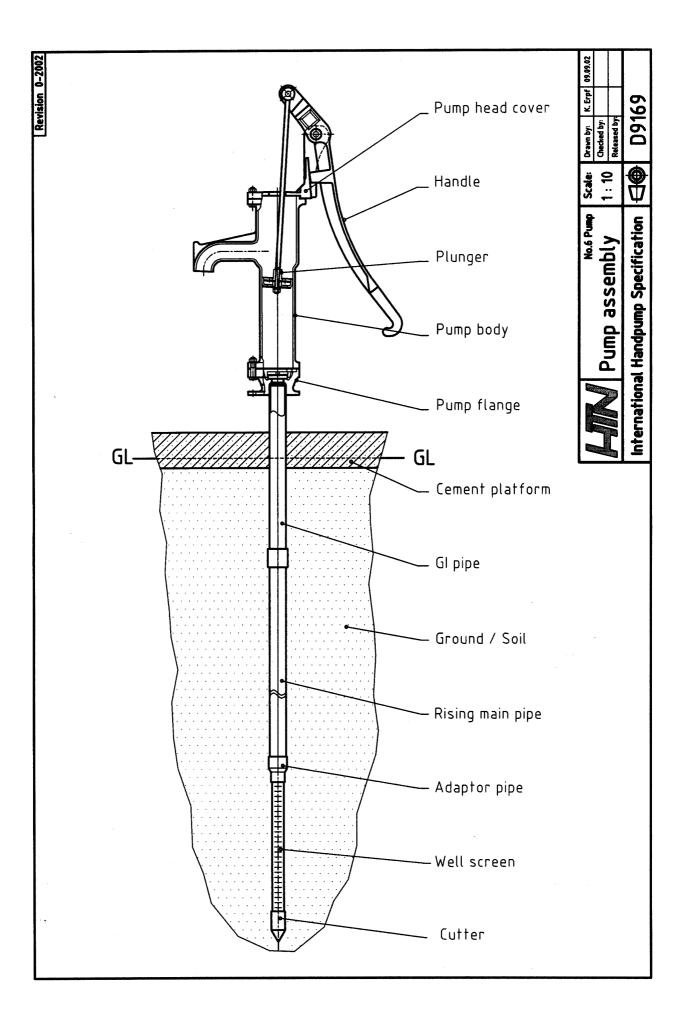
No. 6 Handpump, India

India Standard Document IS

recommended use between depths of 0 to 6 m.

Supporting documents:

Handpump Specification, available from BIS (see address in Appendix II)



No. 6 Pump, India

	Cast-iron Pump head cover and Handle		
type	cover and Handle		

Pump stand	Cast-iron Pump body	
type	with Base plate	

Rising main	GI pipe (1.5 m long) Rising main and Robo-	
arrangement	screen of PVC-U	

Cylinder	Inside Pump body (suction pump)
arrangement	(Suction pump)

Pumprod	MS- Pumprod with
arrangement	PVC-U Cup seal

Abbreviations:

GI Galvanized Iron

MS Mild Steel
PVC-U Polyvinyl Chloride (unplastcized)

2.) Direct Action Pumps for Shallow and Medium Wells

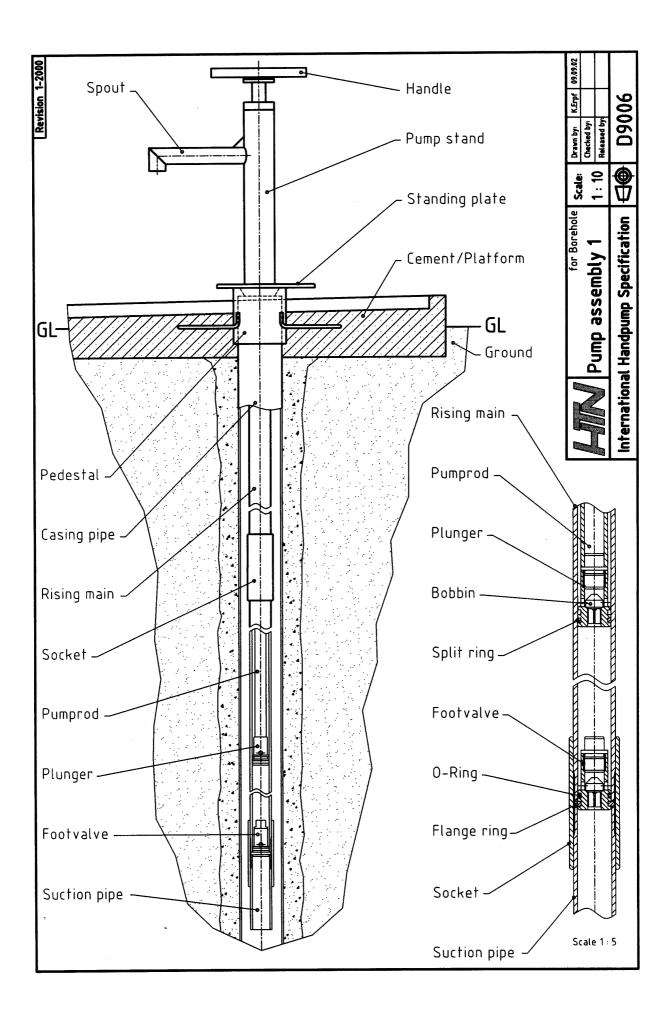
Malda Pump, Malawi

SKAT-HTN Document (Revision 1-2000)

recommended use between depths of 0 to 14 m.

Supporting documents:

Handpump Specification
Installation and Maintenance Manual



Malda Pump, Malawi

List of options available for this pump type.

Options	Α	В
---------	---	---

Pump stand		Pump stand with
type		Handle & ISO Flange:
type	drawing No. A5002	drawing No. D9098

Rising main	HDPE- Rising main with threaded Sockets	
arrangement	with threaded Sockets	

Cylinder	Cylinder with Plunger & Footvalve in HDPE	
arrangement	drawing No. A5004	

Pumprod	Threaded Pumprod	
arrangement	pipes in HDPE drawing No. A5006	

Abbreviations:

ISO International Standars Organisation HDPE High Density Poly Ethylene

Example:

Possible composition of a selected Malda Pump:

Pump stand type

Rising main arrangement

Cylinder arrangement

A

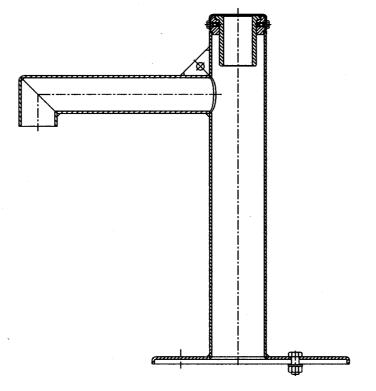
Pumprod arrangement


A

For more clarification see the following 2 pages!

Pump stand assembly (approx. scale = 1:6)

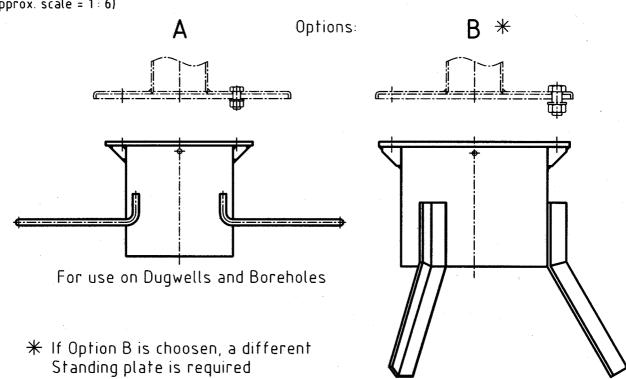






Pedestal assemblies

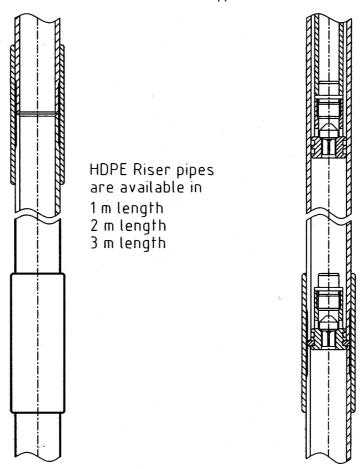
(approx. scale = 1:6)



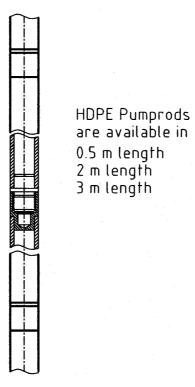
Page 11 Last printed 15/06/04 9:17 AM

Rising main arrangement (approx. scale = 1:5)

Cylinder arrangement (approx. scale = 1:5)



Pumprod arrangement (approx. scale = 1:5)



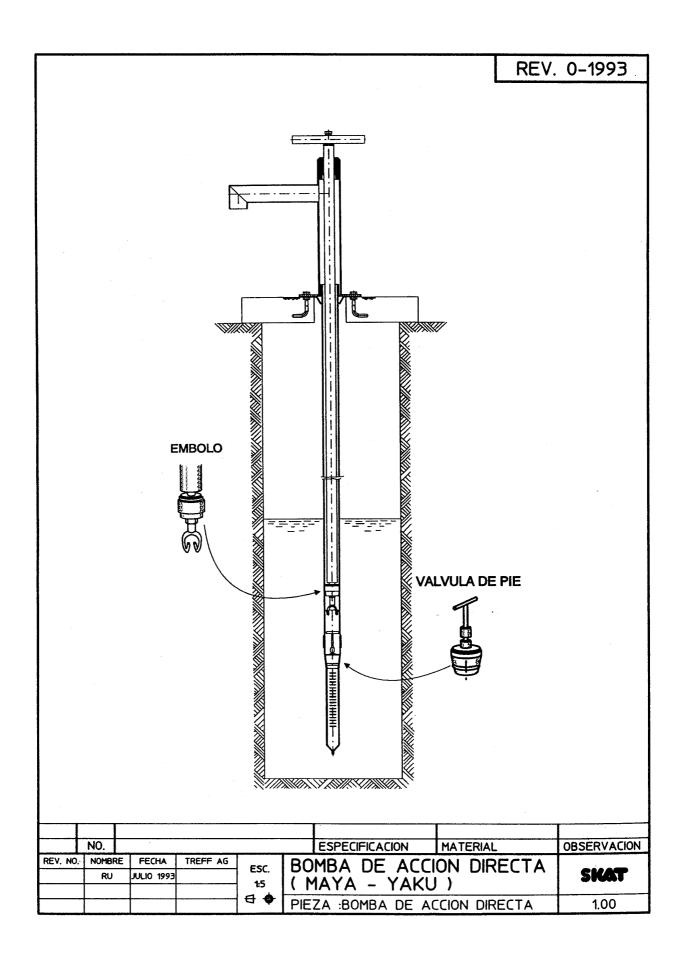
Maya-Yaku Pump, Bolivia

SKAT-HTN Document (Edition 1993)

recommended use between depths of 0 to 14 m.

Supporting documents:

Handpump Specification (Spanish version only)



Maya-Yaku Pump, Bolivia

Pump stand	Pump stand with
type	Handle & Pedestal

Rising main	PVC-U Rising main with "Bell-ends"
arrangement	With Deli-ends

	PVC-U Cylinder PVC-U / SS Plunger
arrangement	and Footvalve

Pumprod	PVC-U Pumprod pipes
arrangement	with union connectors

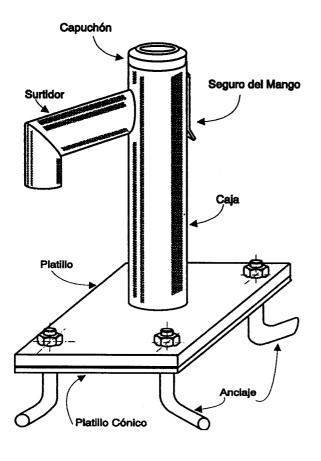
Abbreviations:

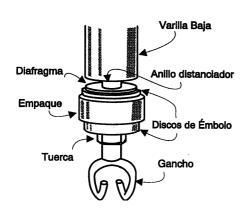
PVC-U Polyvinyl Chloride (unplastcized)

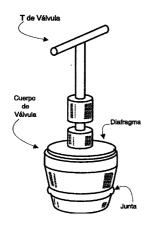
SS Stainless Steel

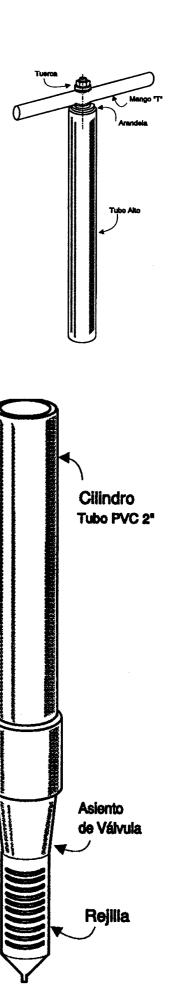
Note: The Maya-Yaku Pump should only be used in dug wells or lined boreholes.

For more clarification see the following page!









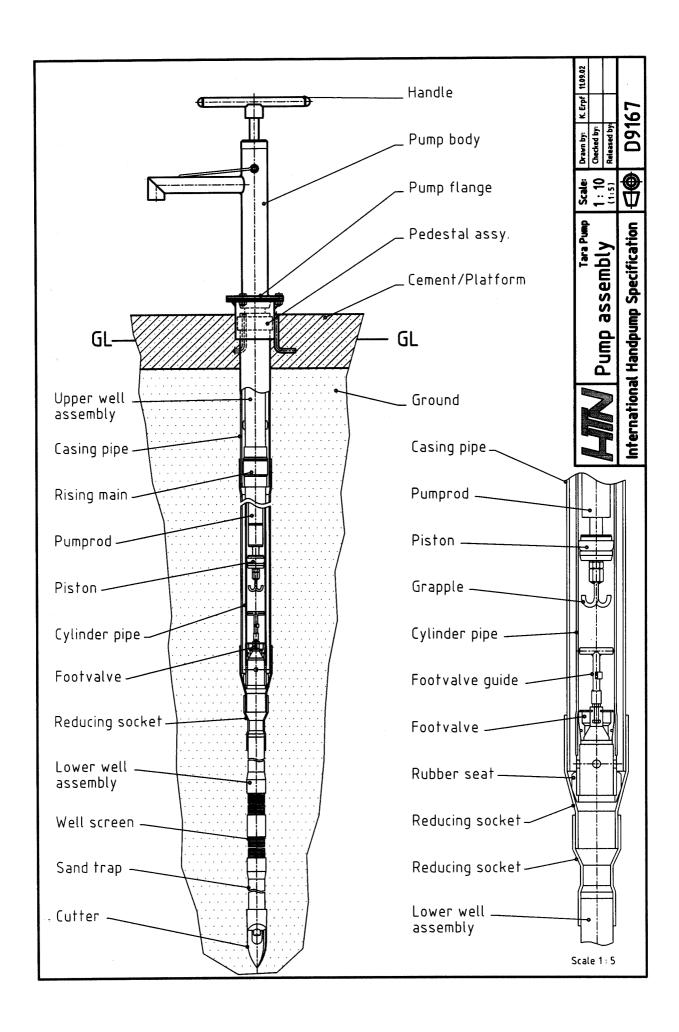
Tara Pump, India

India Standard Document, IS 14106: 1996

recommended use between depths of 0 to 14 m.

Supporting documents:

Handpump Specification, available from BIS (see address in Appendix II)



Tara Pump, India

Options	A	В	
Pump stand type	Pump stand with Handle & Pedestal:		
Rising main arrangement	PVC-U Rising main with upper and lower well casing	PVC-U Rising main with lower well casing	
Cylinder arrangement	PVC-U Cylinder PVC-U / SS Plunger and Footvalve		
Pumprod arrangement	PVC-U Pumprod pipes with union connectors		

Abbreviations:

PVC-U Polyvinyl Chloride (unplastcized)

SS Stainless Steel

Example:

Possible composition of a selected Tara Pump:

Pump stand type

Rising main arrangement

Cylinder arrangement

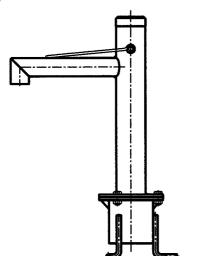
A

Pumprod arrangement

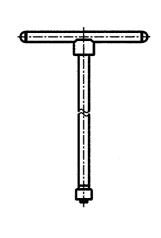
A

For more clarification see the 2 following pages!

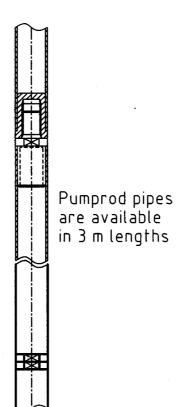
Pump stand & Pedestal (approx. scale = 1:10)



Handle & Pumprod pipe (approx. scale = 1:10)



Pumprod pipe (approx. scale = 1:5)



Piston & Footvalve

(approx. scale = 1 : 5)

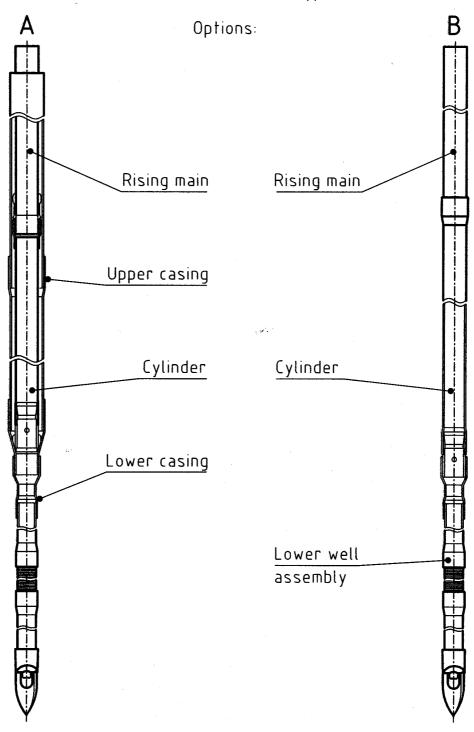




Rising main, Cylinder, Upper & Lower casing (approx. scale = 1 : 10)

Rising main, Cylinder & Lower well assembly

(approx. scale = 1 : 10)



Page 21 Last printed 15/06/04 9:17 AM

3.) Rotary Pumps for Shallow, Medium and Deep Wells

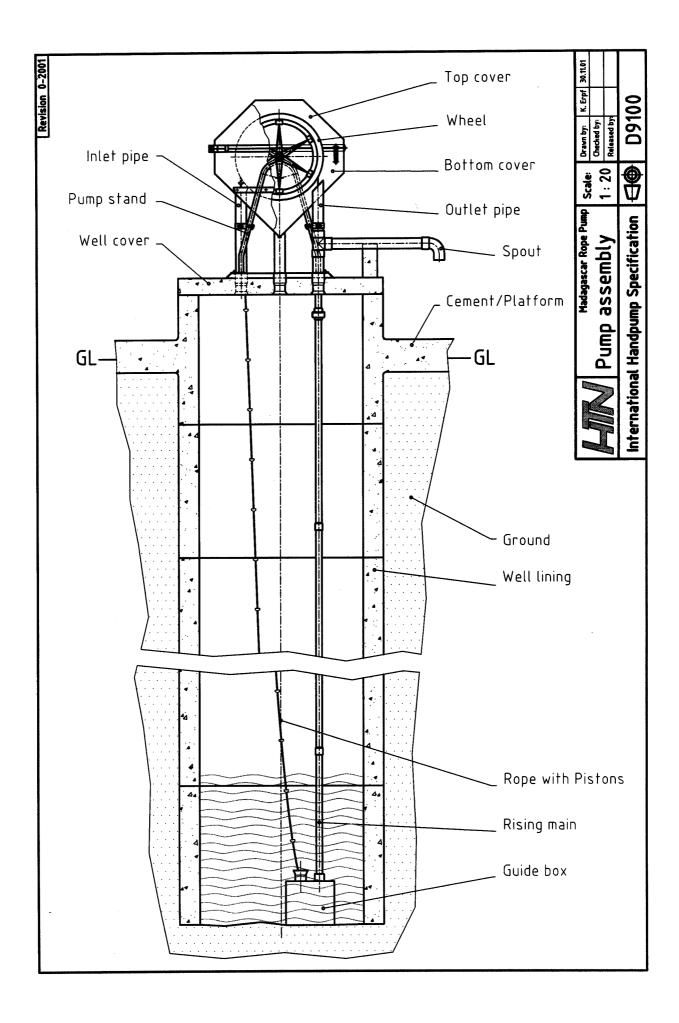
Rope Pump, Madagascar

SKAT-HTN Document (Edition 2001)

recommended use between depths of 0 to 30 m.

Supporting documents:

Handpump Specification Manufacturing Guidelines



Rope Pump Madagascar

Pump stand	Pump stand with Wheel, Handle & Cover

	PVC-U pipes for Rising	
arrangement	main, Spout, Inlet & Drainage	

Guide box	Concrete block with Glass bottle (deviation),
	PVC-U adaptors

Rope &	PA or PP Rope (woven)
Pistons	with PVC-U Pistons

Abbreviations:

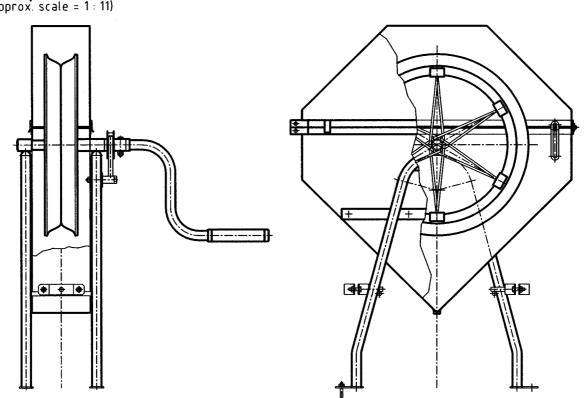
PVC-U

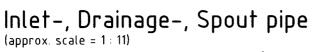
Polyvinyl Chloride (unplastcized)
Polyamide
Polypropylene PA PP

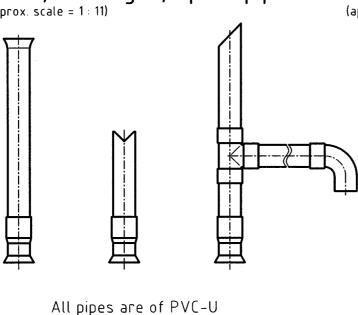
Note: This Rope Pump type can only be used for dug wells.

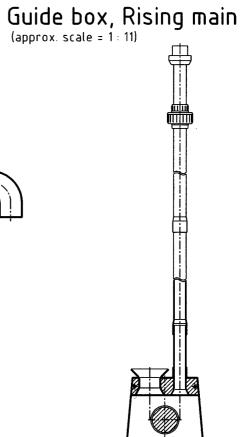
For more clarification see the following page!

Pump stand with Wheel, Handle & Cover (approx. scale = 1:11)









Page 25 Last printed 15/06/04 9:17 AM

Rope Pump, Nicaragua

Bombas de Mecate Documents

Information available from Bombas de Mecate (see address in Appendix II)

4.) Lever Operated Pumps for Medium and Deep Wells

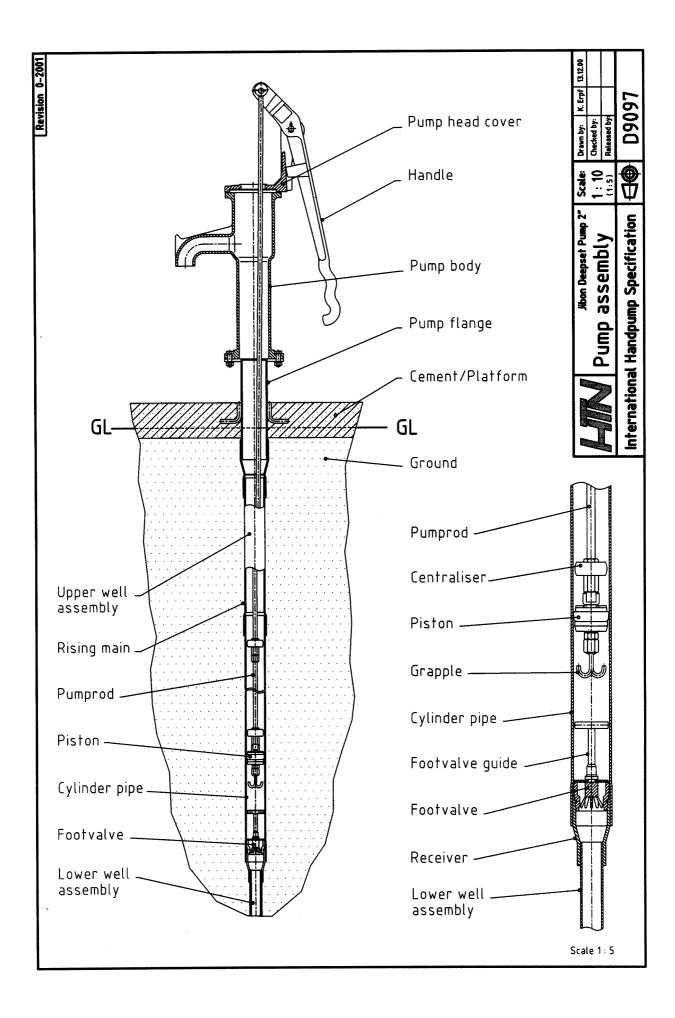
Jibon Pump, Bangladesh

SKAT-HTN Document (Edition 1999)

recommended use between depths of 0 to 20 m.

Supporting documents:

Handpump Specification



Jibon Pump, Bangladesh List of options available for this pump type.

Options	Α	В	С	
Pump head type	Cast-iron Pump head cover and Handle			
Pump stand type	Cast-iron Pump body with welded Flange assembly			
Rising main arrangement	PVC-U Rising main for 2 " cylinder & Lower well assy.	(1 ½" version in preparation)	(3" version in preparation)	
Cylinder arrangement	Upper well assy. with: Piston & Footvalve drawing No. A5820	(1 ½" version in preparation)	(3" version in preparation)	
*				
Pumprod arrangement	FRP- Pumprods with Brass connectors: drawing No. A5889	MS- Pumprods with threaded connectors: drawing No. A5804		

Explanations:

not recommended when PH value is < 6.5

Abbreviations:

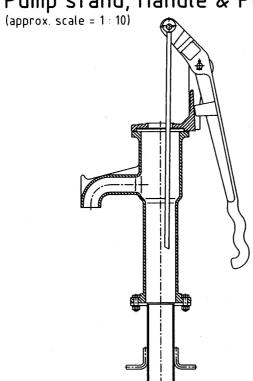
Polyvinyl Chloride (unplastcized) PVC-U

Mild Steel MS

FRP Fibre Reinforced Plastic

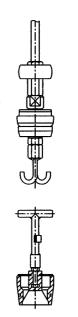
For more clarification see the following page!

Pump stand, Handle & Pedestal



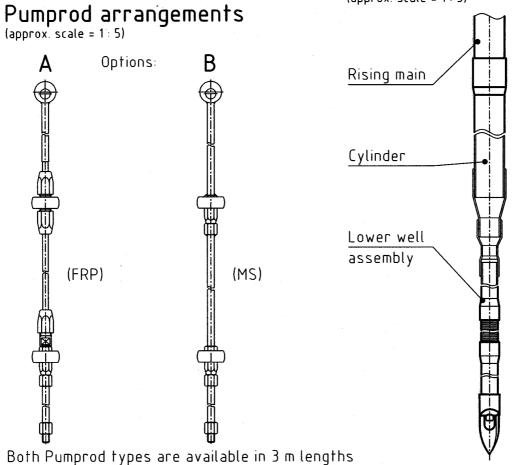
Piston & Footvalve

(approx. scale = 1 : 5)



Cylinder, Rising main & Lower well assembly

(approx. scale = 1:5)



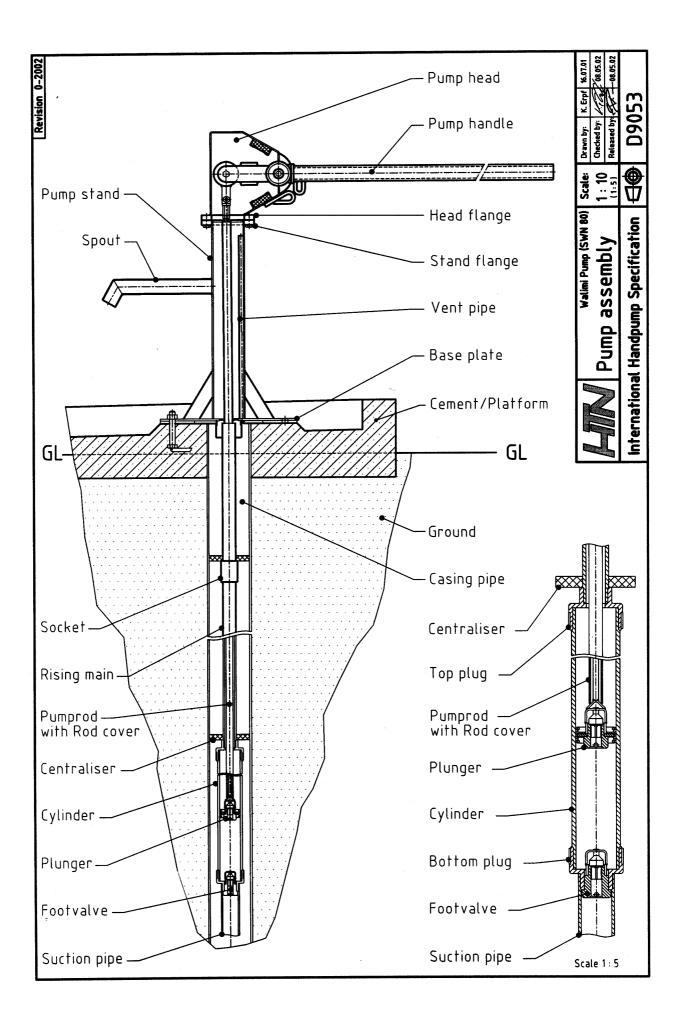
Walimi Handpump, Tanzania

SKAT-HTN Document (Edition 2002)

 $\emptyset3$ " cylinder to be used between depths of 5 to 25 m, $\emptyset2$ " cylinder to be used between depths of 20 to 40 m.

Supporting documents:

Handpump Specification
Installation and Maintenance Manual
Quality Control Guidelines
Other documents: - Manufacturing Guidelines



Walimi Handpump, Tanzania List of options available for this pump type.

Options	A	В	С	D
Pump head type	Pump head assy. with Handle drawing No. A3002			
Pump stand type	Long stand with long spout and bottom flange: drawing No. A3030	Long stand with short spout and bottom flange: drawing No. A3030	Short stand with long spout and bottom flange: drawing No. A3110	Short stand with short spout and bottom flange: drawing No. A3110
Rising main arrangement	PVC-HI Rising main with "Sockets": drawing No. A3079			
Cylinder arrangement	PVC-HI Cylinder (3") & Plunger/Footvalve drawing No. A3050	PVC-HI Cylinder (2") & Plunger/Footvalve drawing No. A3095		
Pumprod arrangement	SS- Pumprods with threaded connectors: drawing No. A3040			

Abbreviations:

PVC-HI Polyvinyl Chloride (High Impact) SS Stainless Steel

Example:

Possible composition of a selected Walimi Handpump:

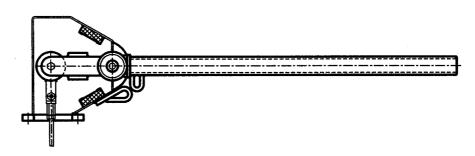
Pump head type D Pump stand type Α Rising main arrangement В Cylinder arrangement Α Pumprod arrangement

For more clarification see the following 2 pages!

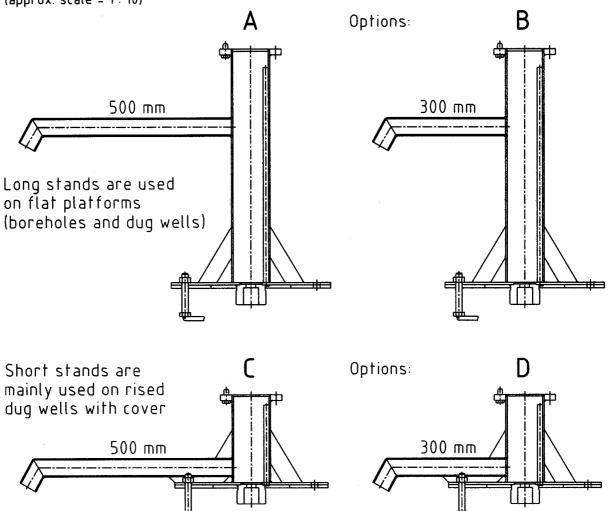
Page 33 Last printed 15/06/04 9:17 AM

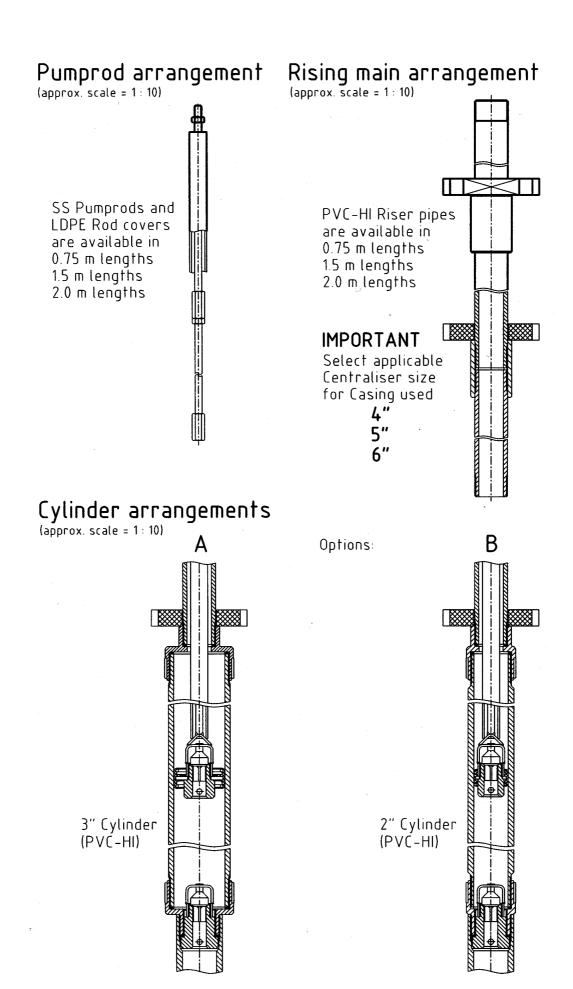
Pump head & Handle

(approx. scale = 1 : 10)



Pump stand types (approx. scale = 1:10)





India Mark II Pump

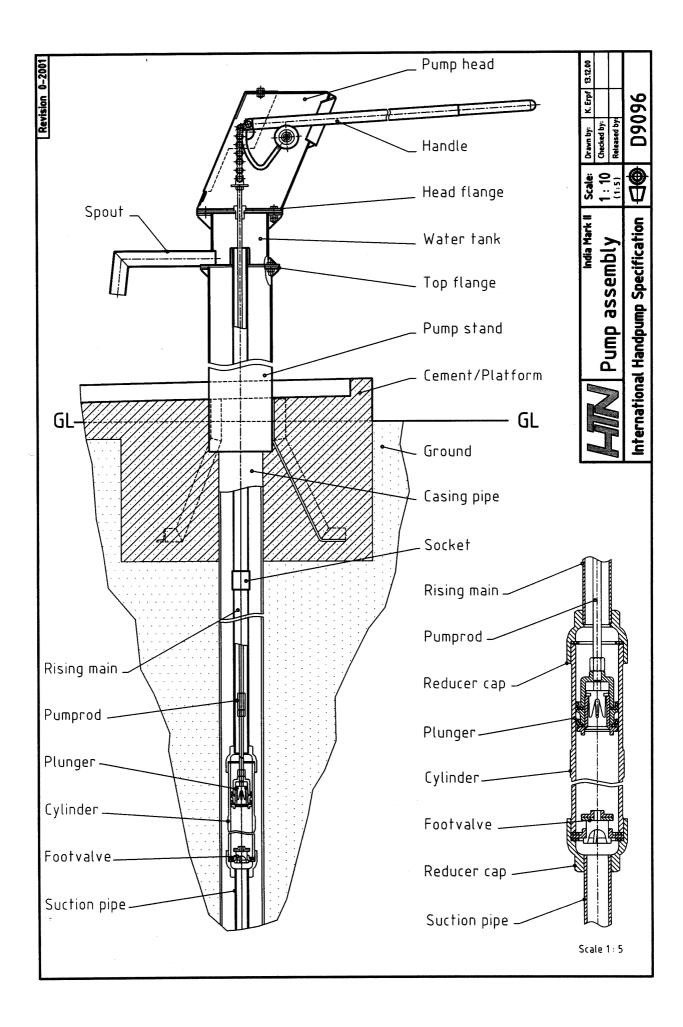
India Standard Document, IS 9301: 1990

recommended use between depths of 20 to 50 m.

Supporting documents:

Handpump Specification, available from BIS (see address in Appendix II),

Installation and Maintenance Manual, available from the manufacturers.



India Mark II Pump List of options available for this pump type.

Options	A	В

Pump head	Pump head with	
type	standard Handle and Water tank	

Pump stand		Pump stand with
type	3 legs (NB 150 mm) drawing No. B2348	3 legs (NB 150/175) drawing No. B2347

Rising main	Galvanized GI pipe	
arrangement	with Sockets (1 1/4" medium)	

Cylinder	Castiron cylinder,Brass	
arrangement	plunger & footvalve: drawing No. A2350	

	*	
Pumprod	MS- Pumprods with	
•	threaded connectors:	
arrangement	drawing No. A2370	

Explanations:

should not be used in aggressive waters

Abbreviations:

NB Nominal Bore GI Galvanized Iron Mild Steel MS

Example:

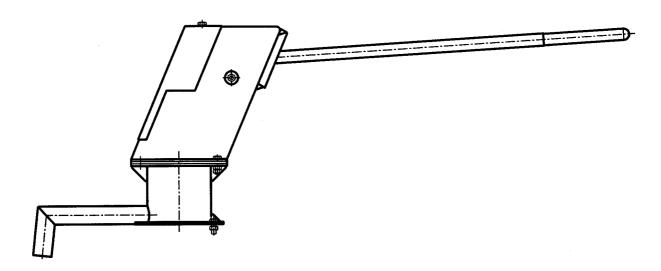
Possible composition of a selected India Mark II Pump:

Pump head type	Α
Pump stand type	В
Rising main arrangement	Α
Cylinder arrangement	Α
Pumprod arrangement	Α

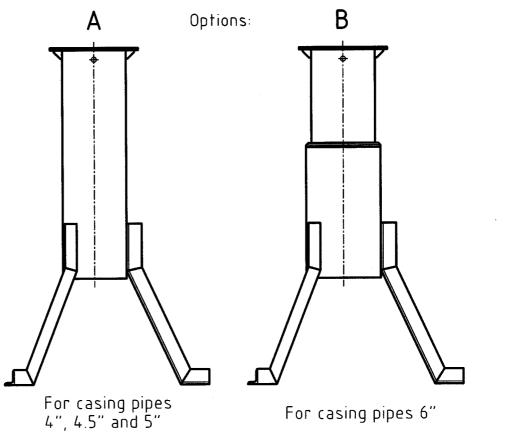
For more clarification see the following 2 pages!

Page 38 Last printed 15/06/04 9:17 AM

Pump head, Handle and Water tank (approx. scale = 1:10)

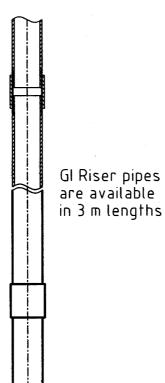


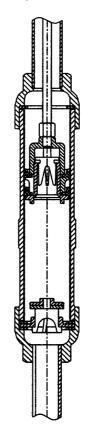
Pump stand types (approx. scale = 1:10)



Rising main arrangement (approx. scale = 1:5)

Cylinder arrangement (approx. scale = 1:5)





Pumprod arrangement (approx. scale = 1:5)



Pumprods are available in 3 m lengths

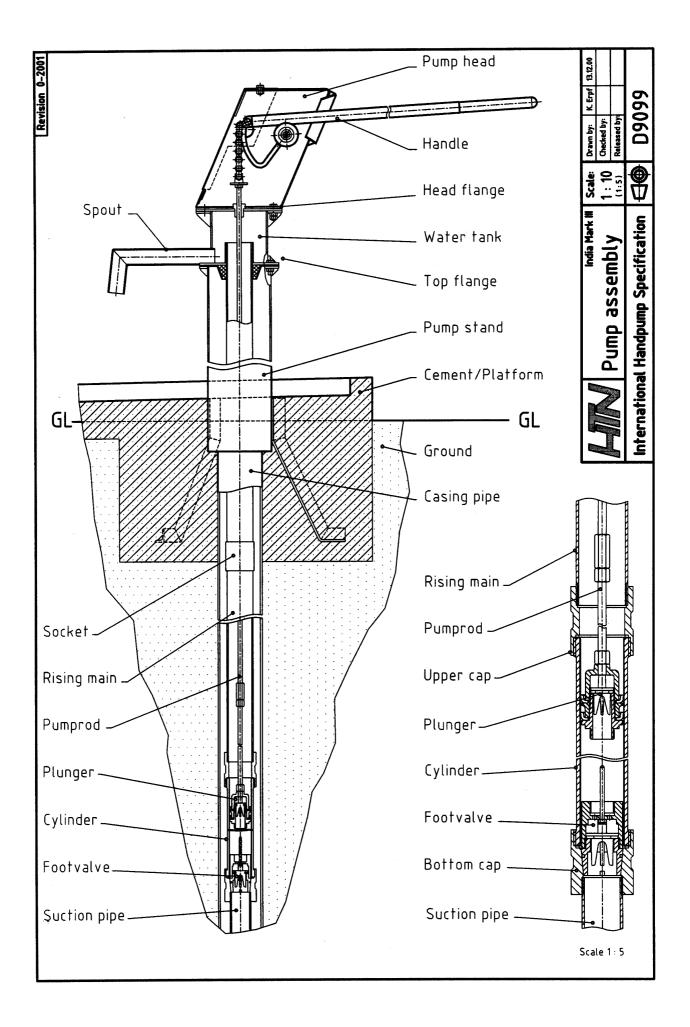
India Mark III Pump

India Standard Document, IS 13056: 1991

recommended use between depths of 10 to 30 m.

Supporting documents:

Handpump Specification, available from BIS (see address in Appendix II)
Installation and Maintenance Manual (English and French version), available from the manufacturers.



India Mark III Pump

List of options available for this pump type.

Options	Α	В
---------	---	---

Pump head		Pump head with Handle
4,400	and Water tank for	and Water tank for
type	2" Risers pipes	2 ½" Risers pipes

Pump stand	•	Pump stand with
type	3 legs (NB 150 mm) drawing No. B2348	3 legs (NB 150/175) drawing No. B2347

Rising main	· ·	Galvanized GI pipe
arrangement	with Sockets for 2" Risers pipes	with Sockets for 2 ½" Risers pipes

Cylinder	Castiron cylinder with Brass liner for Ø50 mm,	Castiron cylinder with Brass liner for Ø63.5 mm,
arrangement	Plunger & Footvalve: drawing No. A2651	Plunger & Footvalve: drawing No. A2751

	*	
Pumprod	MS- Pumprods with	
arrangement	threaded connectors: drawing No. A2206	

Explanations:

* should not be used in aggressive waters

Abbreviations:

NB Nominal Bore
GI Galvanized Iron
MS Mild Steel

Example:

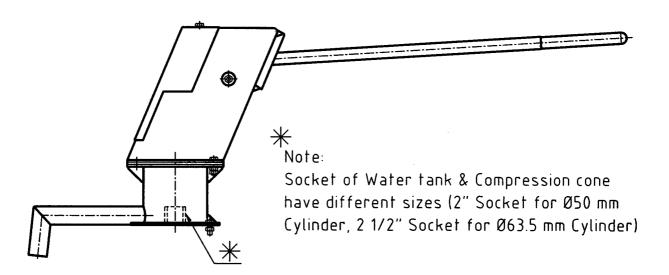
Possible composition of a selected India Mark III Pump:

Pump head type	В
Pump stand type	Α
Rising main arrangement	В
Cylinder arrangement	В
Pumprod arrangement	Α

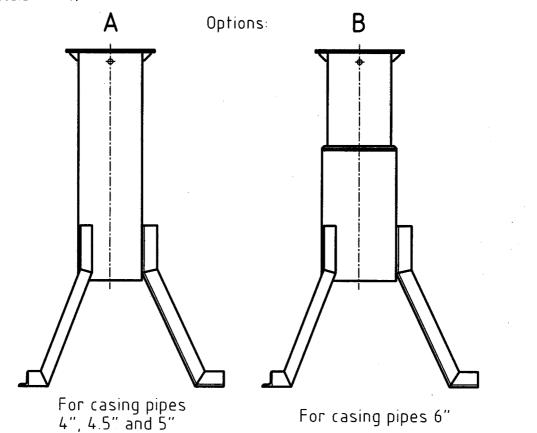
For more clarification see the following 2 pages!

Pump head, Handle and Water tank

(approx. scale = 1 : 10)

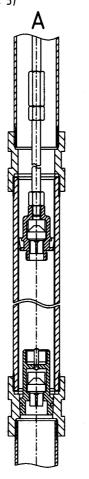


Pump stand types (approx. scale = 1: 10)

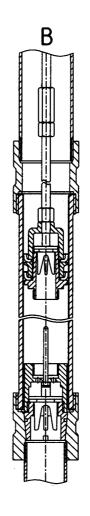


Page 44 Last printed 15/06/04 9:17 AM

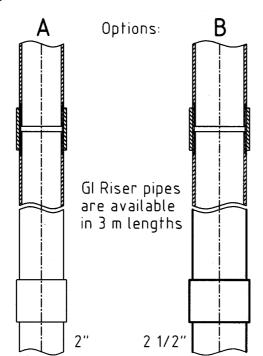
Cylinder arrangements (approx. scale = 1:5)



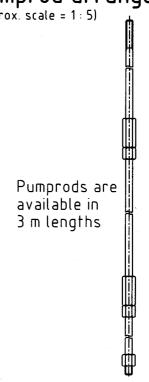
Options:



Rising main arrangements (approx. scale = 1:5)



Pumprod arrangement (approx. scale = 1:5)



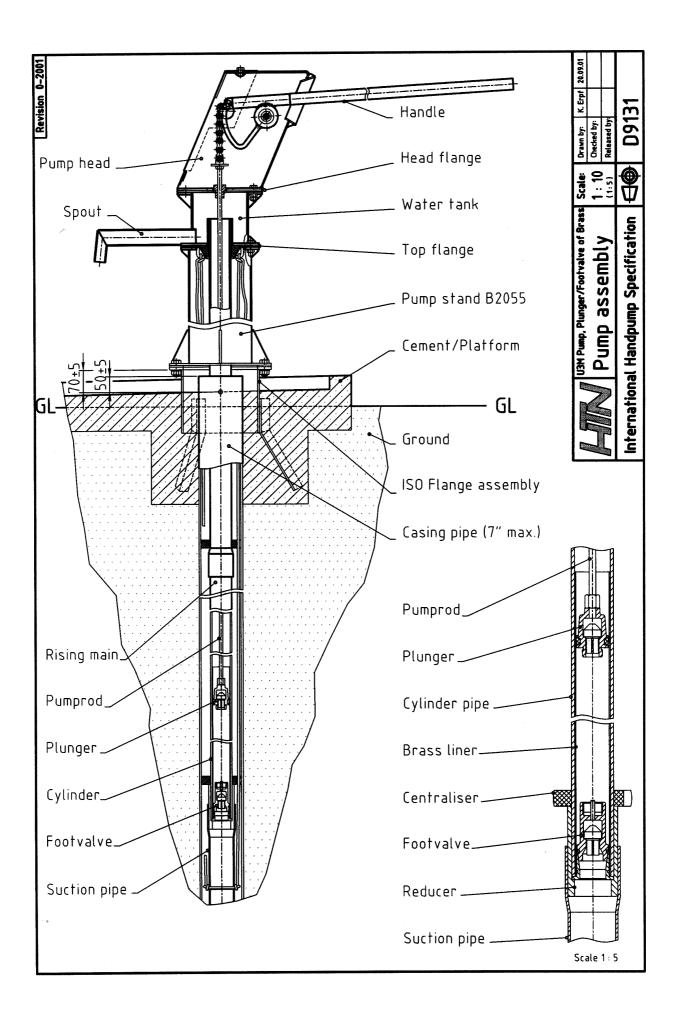
U3M Handpump, Uganda

SKAT-HTN Document (Edition 2001)

recommended use between depths of 10 to 45 m.

Supporting documents:

Handpump Specification Installation and Maintenance Manual Quality Control Guidelines



U3M Handpump, UgandaList of options available for this pump type.

Options	Α	В	С	D
Pump head type	Pump head with lightweight handle drawing No. B2276	Pump head with heavy handle drawing No. B2279		
Pump stand type	Pump stand with bottom flange: drawing No. B2287	Pump stand with 3 legs (NB 150 mm) drawing No. B2281	Pump stand with 3 legs (NB 150/175) drawing No. B2284	Pump stand with bottom flange: drawing No. B2055
Rising main arrangement	PVC-U Rising main with "Sockets": drawing No. A2119	PVC-U Rising main with "Bell ends": drawing No. A2099		
Cylinder arrangement	Brass plunger with Brass footvalve: drawing No. A2296	Brass plunger with Plastic footvalve: drawing No. A2257		
Pumprod arrangement	SS- Pumprods with threaded connectors: drawing No. A2224	FRP- Pumprods with Brass connectors: drawing No. A5889		

Abbreviations:

PVC-U Polyvinyl Chloride (unplasticized)

SS Stainless Steel

FRP Fibre Reinforced Plastic

Example:

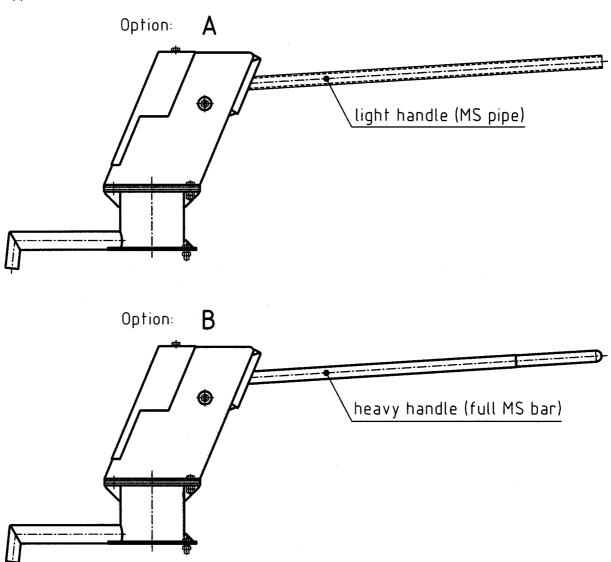
Possible composition of a selected U3M Handpump:

Α Pump head type C Pump stand type В Rising main arrangement В Cylinder arrangement Α Pumprod arrangement

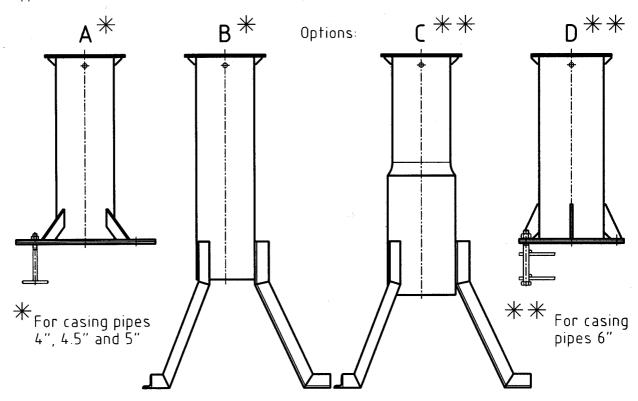
For more clarification see the following 3 pages!

Page 48 Last printed 15/06/04 9:17 AM

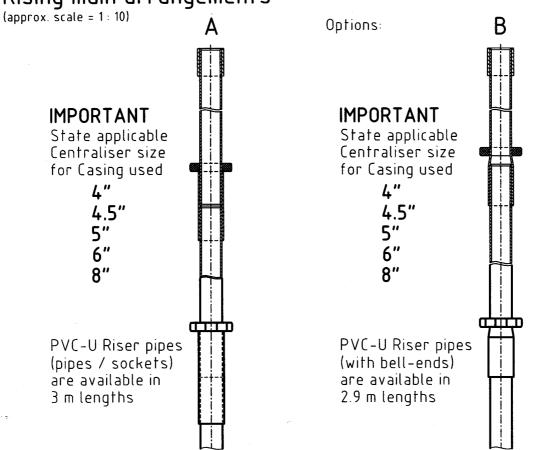
Pump head types (approx. scale = 1:10)



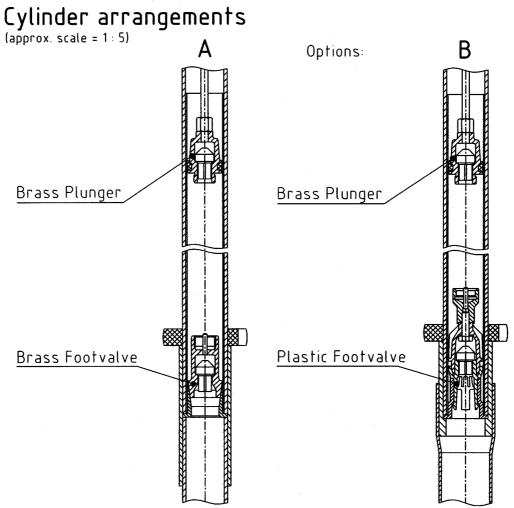
Pump stand types (approx. scale = 1:10)

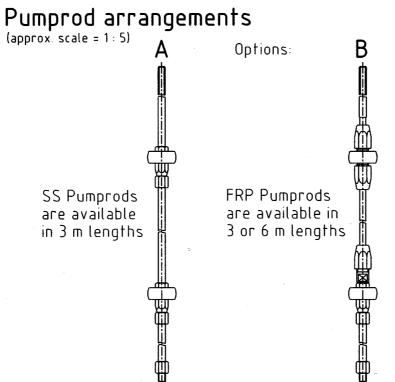


Rising main arrangements



Page 50 Last printed 15/06/04 9:17 AM





Afridev Handpump

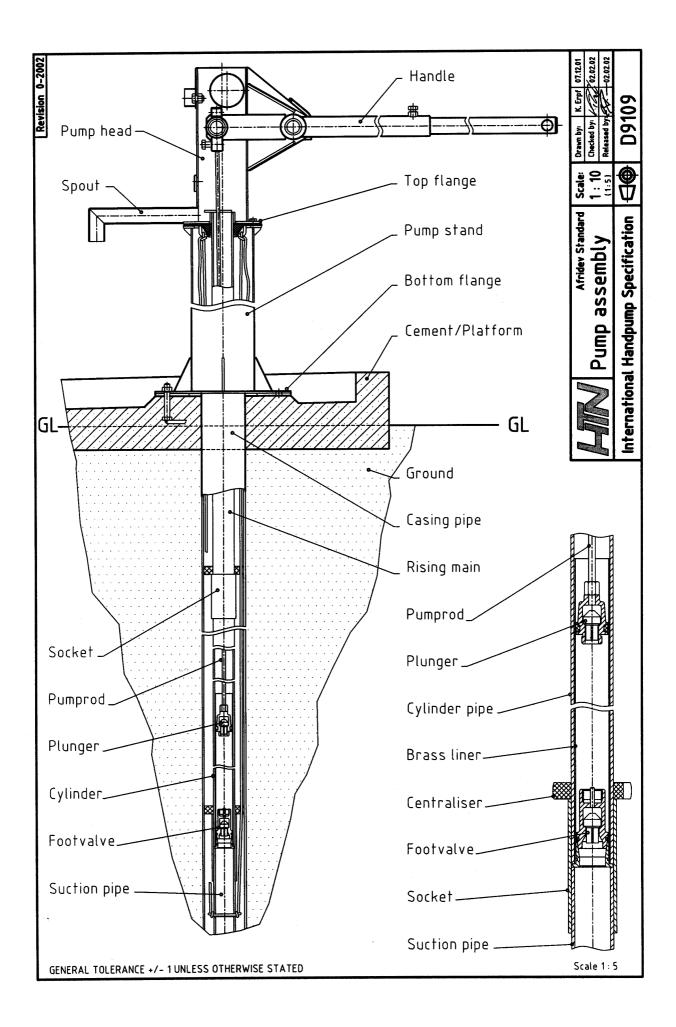
SKAT-HTN Document (Revision 4-2002)

recommended use between depths of 10 to 45 m.

Supporting documents:

Handpump Specification
Installation and Maintenance Manual (English and French version)
Quality Control Guidelines
Other supporting documents: - Injection Moulding Guidelines

- Rubber Moulding Guidelines



Afridev Handpump

List of options available for this pump type.

Options	Α	В	С	D
Pump head type	Pump head with short spout: (30 cm) drawing No. B2003	Pump head with long spout: (58 cm) drawing No. B2003		
Pump stand type	Pump stand with bottom flange: drawing No. B2055	Pump stand with 3 legs: drawing No. B2050	Pump stand with ISO flange arrangement: drawing No. B2048	
Rising main arrangement	PVC-U Rising main with "Sockets": drawing No. A2119	PVC-U Rising main with "Bell ends": drawing No. A2099		
			*	
Cylinder arrangement	Brass plunger with Brass footvalve: drawing No. A2296	Brass plunger with Plastic footvalve: drawing No. A2257	Plastic plunger with Plastic footvalve: drawing No. A2070	
**				
Pumprod arrangement	MS- Pumprods with threaded connectors: drawing No. A2206	SS- Pumprods with threaded connectors: drawing No. A2209	FRP- Pumprods with Brass connectors: drawing No. A5889	SS- Pumprods with "Hook & Eye" conn. drawing No. A2110

Explanations:

* not any longer recommended

** not recommended when PH value is < 6.5

Abbreviations:

ISO International Standard Organisation PVC-U Polyvinyl Chloride (unplastcized)

MS Mild Steel SS Stainless Steel

FRP Fibre Reinforced Plastic

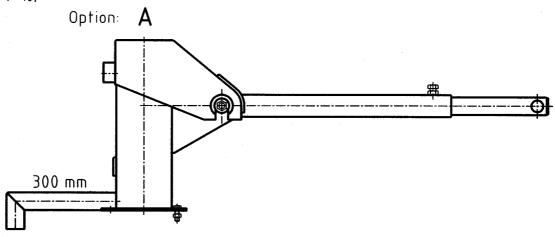
Example:

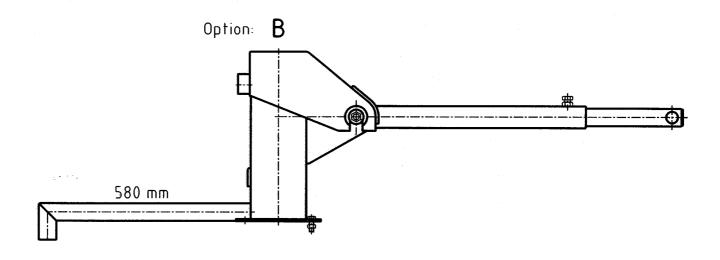
Possible composition of a selected Afridev Handpump:

Pump head type
Pump stand type
C
Rising main arrangement
Cylinder arrangement
A
Pumprod arrangement
C

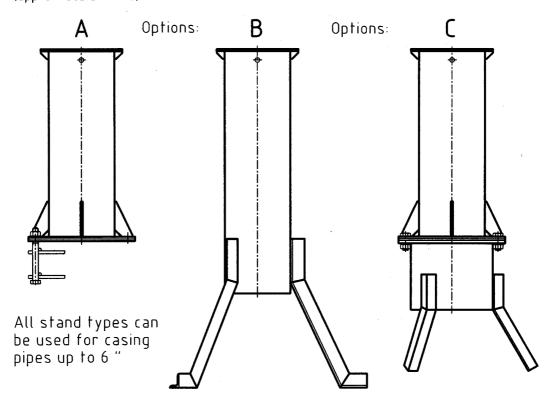
For more clarification see the following 3 pages!

Pump head types (approx. scale = 1 : 10)

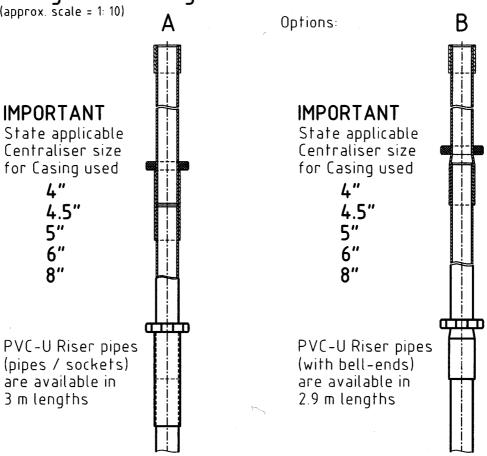




Pump stand types (approx. scale = 1: 10)

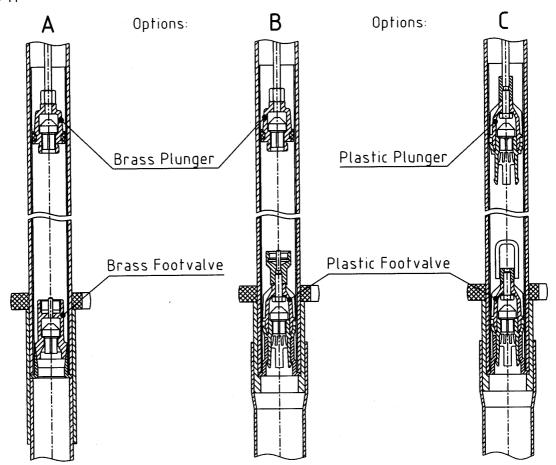


Rising main arrangements (approx. scale = 1: 10)

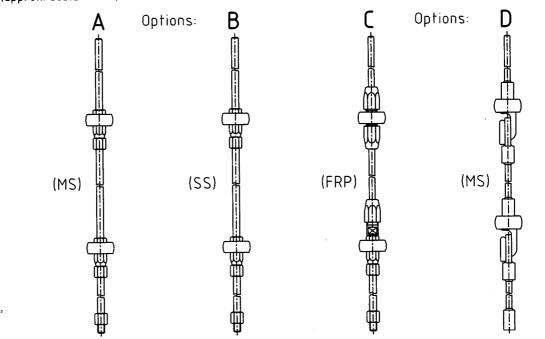


Page 56 Last printed 15/06/04 9:17 AM

Cylinder arrangements (approx. scale = 1:5)



Pumprod arrangements (approx. scale = 1:5)



Options A,B and C are available in 3 m lengths – Option C in 3 or 6 m lengths

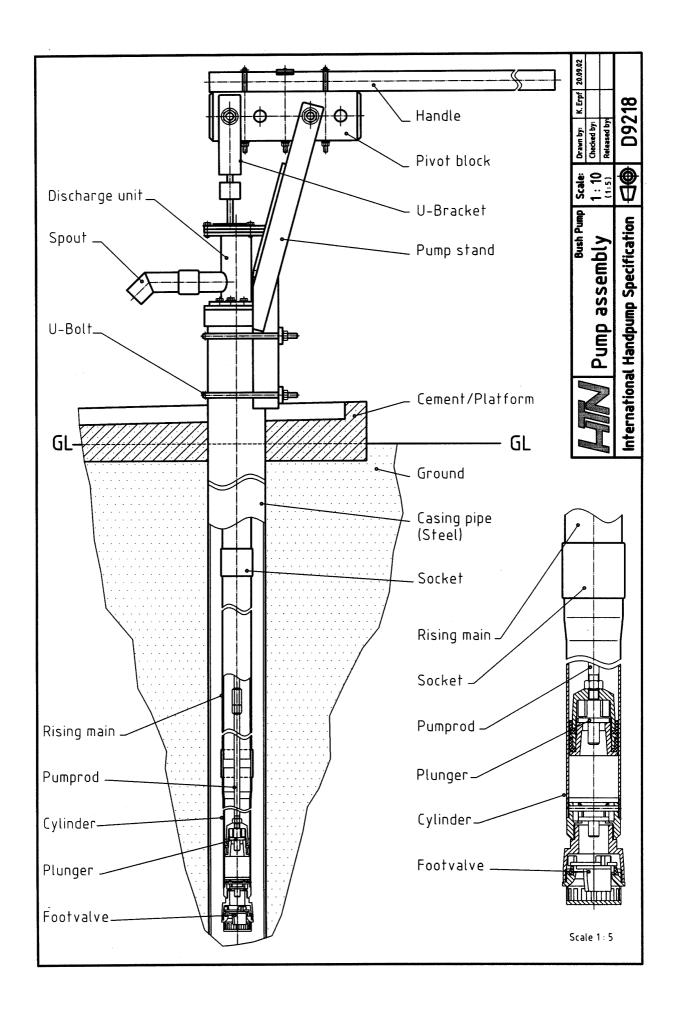
Bush Pump, Zimbabwe

SKAT-HTN Document (Edition 1999)

 \varnothing 75 mm cylinder to be used between depths of 3 to 25 m, \varnothing 63.5 mm cylinder to be used between depths of 20 to 45 m. \varnothing 50 mm cylinder to be used between depths of 40 to 80 m.

Supporting documents:

Handpump Specification
Installation and Maintenance Manual



Bush Pump, Zimbabwe

List of options available for this pump type.

Options	Α	В	C	D
	Ø50 mm ES	Ø63.5 mm ES	Ø75 mm ES	Ø75 mm NES
Pump stand type	Pump stand, Handle & Discharge assembly: drawing No. A3202	same as "A"	same as "A"	same as "A"
Discharge type	Discharge assembly for 2" Riser pipes: drawing No. A3301	Discharge assembly for 2 1/2" Riser pipes: drawing No. A3218	Discharge assembly for 3" Riser pipes: drawing No. A3331	Discharge assembly for 2" Riser pipes: drawing No. A3301
Rising main pipe	GI Riser pipe (2") and "Sockets": drawing No. C3309/04	GI Riser pipe (2 1/2") and "Sockets": drawing No. C3274/73	GI Riser pipe (3") and "Sockets": draw. No. C3349/37	GI Riser pipe (2") and "Sockets": draw. No. C3309/04
*				
Cylinder arrangement	Cylinder, Plunger & Footvalve of Brass: drawing No. A3305	Cylinder, Plunger & Footvalve of Brass: drawing No. A3262	Cylinder, Plunger & Footvalve of Brass: drawing No. A3338	Cylinder, Plunger & Footvalve of Brass: drawing No. A3361
Pumprod arrangement	Pumprods, with Hook & Eye connectors: drawing No. A3247	same as "A" or "D"	same as "A" or "D"	Pumprods with threaded connectors: drawing No. A3350

Explanations:

* The Ø50 mm Cylinder is mostly used for deep or extra deep wells.

Note: This pump type is not recommended for aggressive waters.

Abbreviations:

GI Galvanized Iron ES Extractable System NES Non Extractable System

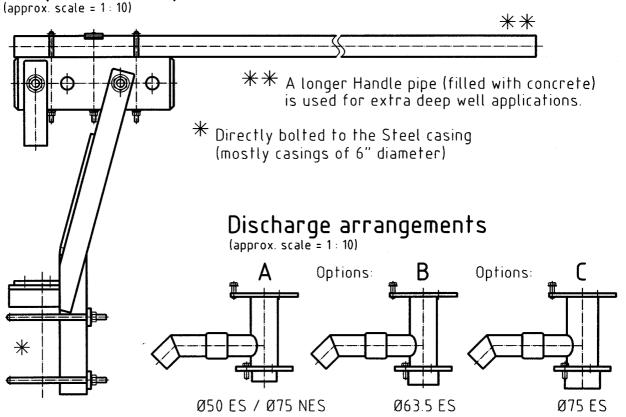
Example:

Possible composition of a selected Bush Pump:

Pump stand type	Α
Discharge type	В
Rising main pipe	В
Cylinder arrangement	В
Pumprod arrangement	D

For more clarification see the following 2 pages!

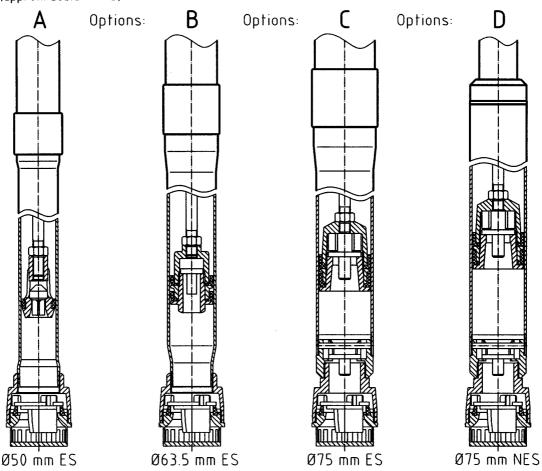
Pump head, Pump stand & Handle (approx. scale = 1:10)



Rising main types (approx. scale = 1:10)

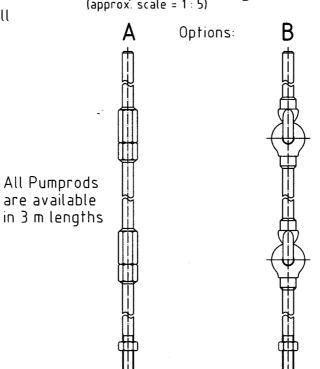
GI Riser pipes are available in 3 m lengths





Cylinder A is used for extra deep well applications.

Pumprod arrangements (approx. scale = 1:5)



5.) Lever operated Pumps for Extra Deep Wells

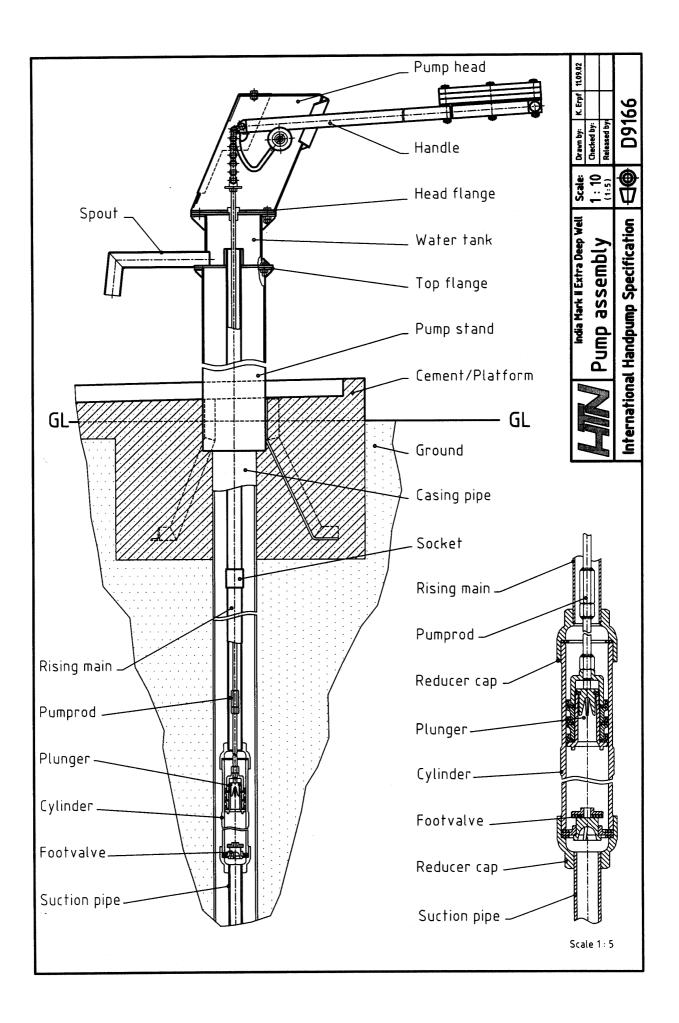
India Mark II Extra Deep Well Handpump

IS Document IS 13287: 1992

recommended use between depths of 40 to 90 m.

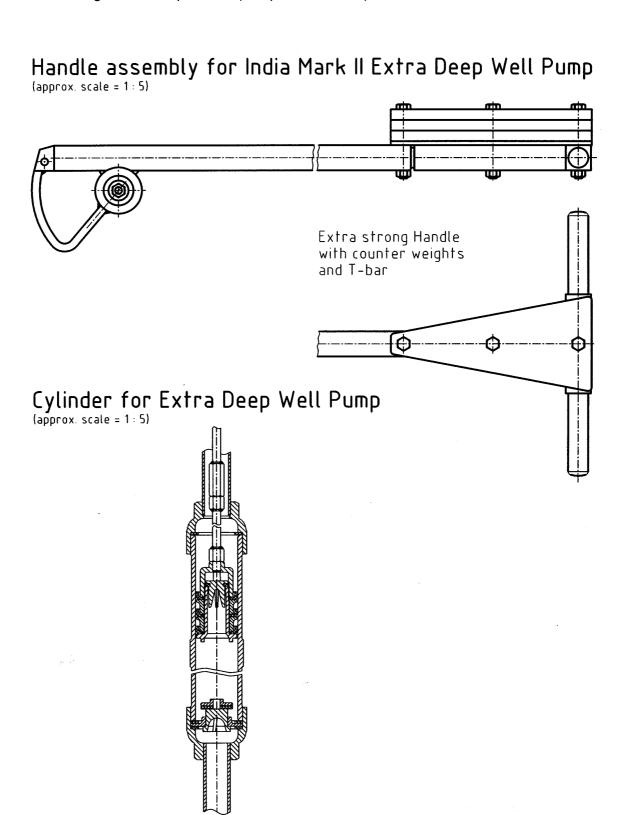
Supporting documents:

Handpump Specification, available from BIS (see address in Appendix II)



Additional or different components for the India Mark II Extra Deep Well Pump, compared to the "Standard version":

Extra strong handle with T-bar and holes provided, for fixing additional "Counter weight plates" for balancing of the Pump handle (see pictures below).



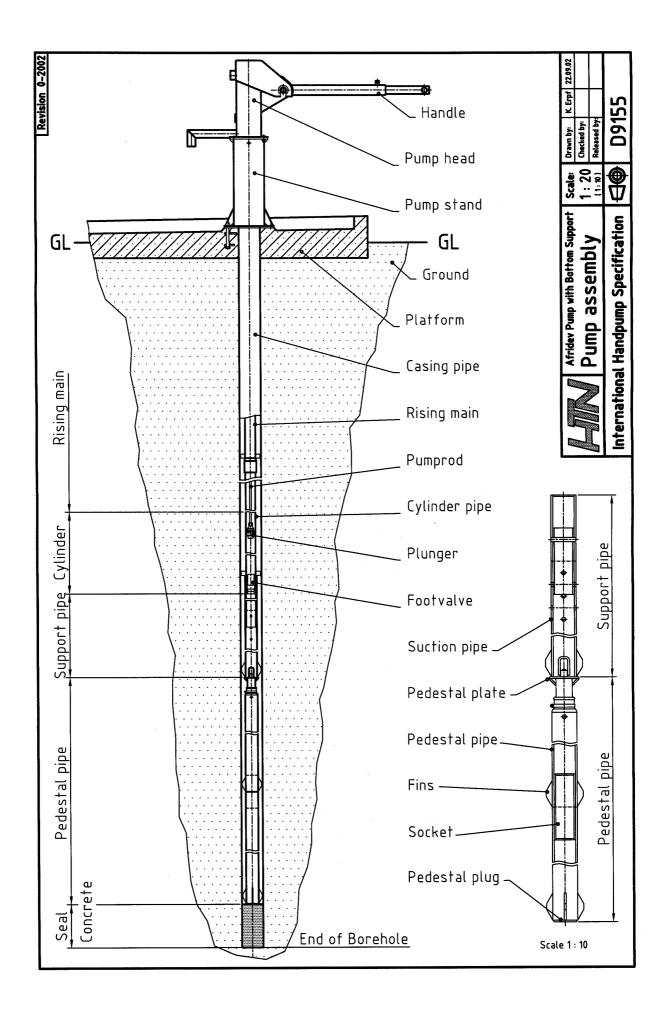
Afridev Deep Well Pump with Bottom Support

SKAT-HTN Document

recommended use between depths of 40 to 80 m.

Supporting documents:

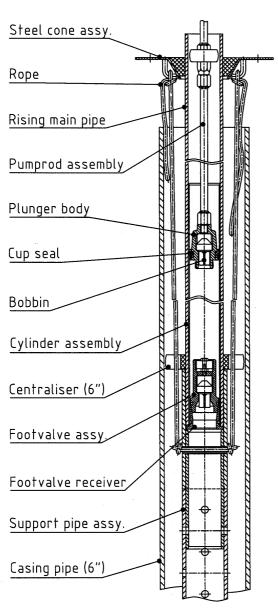
Handpump Specification



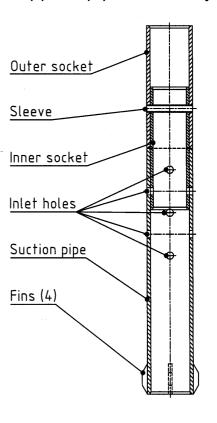
Additional or different components for the "Deep Well" Afridev Handpump, compared to the "Standard version":

- 1.) Adjustable handle bar (solid) is acting as a counter weight (balancing the Pump handle).
- 2.) Ball bearings for Fulcrum- and Rodhanger assembly.
- 3.) The use of the FRP Pumprod arrangement (A2209) is recommended.
- 4.) For deep well applications exceeding 45 m, the **Bottom Support System** is required (see following drawings).

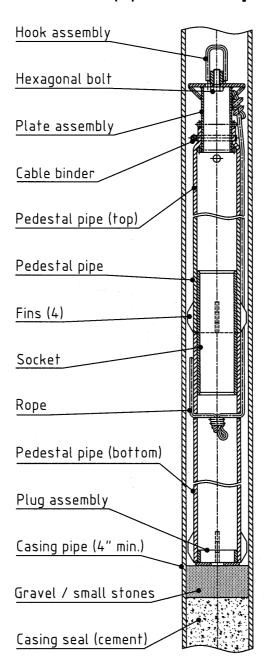
Cylinder/Rising main assembly



Support pipe assembly



Pedestal pipe assembly



Appendix I

Order Form for Publications



Publications

HTN

Order Form

Specifications				
Afridev Handpump Specification - Revision 4-2002	(US\$ 50/CHF 75)			
Bomba de acción directa (Maya-Yaku) Especificaciones 0-1993	(free)			
MALDA Handpump Specification Revision 1-2000	(US\$ 30/CHF 45)			
Bush Pump Specification Revision 0-1997	(US\$ 50/CHF 75)			
Jibon Deepset Pump Specification Revision 0-1999	(US\$ 30/CHF 45)			
Walimi Deepwell Handpump Specification				
Revision 0-2002, former SWN-80 Pump (Registration)	(US\$ 50/CHF 75)			
Uganda U3 Modified Deepwell Handpump				
Specification Revision 0-2001	(US\$ 50/CHF 75)			
Madagascar Rope Pump Specification	in preparation	n 🗌		
Manuals				
Moulding Guidelines for Rubber Components, Rev. 1-1999	(US\$ 30/CHF 45)			
Afridev Injection Moulding Manual, Revision 1-1999	(US\$ 30/CHF 45)			
Quality Control Guidelines for Afridev Handpump, Rev. 1-2000	(US\$ 30/CHF 45)			
Packaging Guidelines For Afridev, 1992	(free)			
Afridev Handpump Installation and Maintenance Manual, 1995	(free)			
Pompe manuelle Afridev - manuel d'installation et d'entretien, 1997	(free)			
Plastic Laminated Maintenance Card, 1995	(free)			
Installation and Maintenance Manual for Malda Handpump	in preparation			
Installation and Maintenance Manual for Walimi Handpump	in preparation			
Installation and Maintenance Manual for U3M Handpump	in preparation			
Working Papers				
Choice of technology, 1997	(free)			
Uganda's Water Sector Development: Towards Sustainable Systems, 1	996 (free)			
India Handpump Revolution, 1997	(free)			
Case Studies				
MALDA Pump – Development of a new Direct Action Pump, 1998	(free)			
Bush Pump – The National Standard Handpump of Zimbabwe, 1998 (free)				

Delivery Address:		
Name:		
Address:		
Fax:		
E-mail:		
Dispatch method:	Urgent mail	(very fast but very expensive)
	☐ Priority mail	(fast but expensive)
	Surface mail	(slow but cheap)
	(dispatch method &	weight of your order determines the mailing charge
Mailing charge:		ng has to be paid by the receiver. Inudia Schmid to find out the exact mailing charge)
	(please contact Gla	dula Schillid to find out the exact maining charge)
Payment method: I	Please send me a pro	forma invoice
	☐ Please charge m	ny credit card
	Uvisa (Swis	s Francs and US Dollars)
	☐ Mastercard	d (Swiss Francs only)
Amount:		Currency
Card number:		
Expiry date:		
• •		
Name of cardholder:		
0: 1		
Signature:		
Date:		

This order should be sent to:

skat_foundation

Vadianstrasse 42, CH-9000 St.Gallen, Switzerland

Phone: +41 71 228 54 54, Fax: +41 71 228 54 55, E-mail: claudia.schmid@skat.ch

Appendix II

Addresses for ordering Publications

Address for ordering Indian Standards:

BIS Bureau of Indian Standards Manak Bhavan 9 Bahadur Shah Zafar Marg New Delhi 110 002 India

Phone: +91 11 323 0131 Fax: +91 11 323 4062 E-mail: bis@vsnl.com

Homepage: wwwdel.vsnl.net.in/bis.org

Address for ordering Rope Pump information from Nicaragua:

Bombas de Mecate P.O. Box 3352 Los Cedros Nicaragua

Phone: +505 882 39 88 Fax: +505 278 40 45

E-mail: ropepump@ibw.com.ni

Address for ordering SKAT-HTN Documents:

skat_consulting
Resource Centre for Development
Vadianstr. 42
CH-9000 St.Gallen
Switzerland

Phone: +41 71 228 54 54 Fax: +41 71 228 54 55 E-mail: info@skat.ch

or claudia.schmid@skat.ch

or karl.erpf@skat.ch

home