

PEPPER PROCESSING

Introduction

Pepper is one of the oldest and most popular spices in the world and is known as the 'King of Spices'. At one time, peppercorns were more valuable than gold and were used to pay for rent, taxes and dowries. In Europe there has always been a high demand for pepper as a food preservative and for adding heat and flavour to meat. This demand for pepper was what initiated the great explorers to set out on voyages in search of the Spice Islands.

The name pepper comes from the Sanskrit word *pippali*, which means berry. It originally referred to the Indian long pepper (*Piper longum*) which used to be quite common, but which is now difficult to find. The pepper used today is from the plant *Piper nigrum*, which is a perennial vine that originated on the Malabar Coast of India. From India, the pepper vine was taken to Indonesia and then throughout the Far East to Malaysia, Borneo, Sumatra, Sri Lanka, Penang and Singapore. Pepper grows best near to the equator and today it is also grown in Thailand, tropical Africa, the South Sea Islands and Brazil.



Figure 1: black peppercorns. Photo: Practical Action / Neil Noble



Pepper must be dried before it is stored and sold for market. This brief outlines the important steps that should be taken pre-harvest and post-harvest to ensure that the dried pepper is of top quality for the market.

Types of pepper

- Black peppercorns are the dried ripe berries from *piper nigrum*.
- White peppercorns are the dehusked berry from *piper nigrum*. The pepper berries are soaked to soften the outer skin, which is then removed to leave behind the pale inside peppercorn.
- Green peppercorns are the fresh peppercorn berries, still on the long stem. Fresh peppercorns are usually only available in the country they are grown. They are sometimes pickled in brine or vinegar, or can be freeze-dried to preserve them.

Pepper production

Pepper is a branching perennial vine that grows to about 10m in height. It is often grown over other 'live' supports such as kapok or gliricidia or as an intercop in tea or coffee plantations. The plant has small white flowers that grow in groups of about 50 blossoms that form dense slender spikes. The berry-like fruits are round, about 0.5-1.0cm in diameter and contain a single seed. The berries become yellowish red when they mature and have a hot taste and strong aroma.

For optimum growth, the plant requires a long rainy season (over 2000mm annually), fairly high temperatures (20-40°C) and partial shade. It grows best in coastal areas or at elevations lower than 1200mm. The plant is usually propagated by stem cuttings, which are set out near a tree or a pole that can provide support for the vine. The vines begin to bear fruit 2 to 5 years after planting and continue to bear fruit every three years for up to about 40 years.

Practical Action, The Schumacher Centre for Technology and Development, Bourton on Dunsmore, Rugby, Warwickshire, CV23 9QZ, UK

T +44 (0)1926 634400 | F +44 (0)1926 634401 | E infoserv@practicalaction.org.uk | W www.practicalaction.org

Harvesting

Harvesting at the correct stage of maturity is essential to produce high quality peppercorns. In Kerala, India, the crop takes 6-8 months from flowering until harvest. The pepper spikes are picked when one or two of the berries on the spike begin to turn orange and the berries are hard to touch. The whole spikes of berries are picked by hand. The flavour and pungency of pepper develop as the berries ripen and mature. Pepper berries can be harvested while they are still green, but the dried peppercorns will have less heat and flavour than berries which are harvested later.

The pungency of peppercorns increases throughout maturity, but does not increase very much during the last few stages of ripening. The latest possible time for harvest of the berries is when a few of the berries on each spike begin to turn orange or red. If the berries are harvested after this time, they will begin to rot.

The best black pepper is made from berries that have just turned yellow/orange. This type of pepper is usually produced in India and is traded as *Tellicherry* pepper. The peppercorns of *Tellicherry* pepper are slightly larger than normal, are a dark brown colour and are sold for a premium price.

When the berries are left to ripen for longer, there is more risk of them being eaten by birds or being lost due to bad weather. However, the processor will get a better price for the dried peppercorns as they will be of a higher quality.

Production of white pepper

White pepper is made from pepper berries that are fully ripe. After harvest the outer husk of the berry has to be removed. This is done by soaking the ripe berries in slow running water for up to a week, to soften the outer husk and make it easy to remove. The soaked berries are trampled on to remove the softened outer husk. They are then washed and dried in the same way as black pepper. Because of the extra work involved in the preparation of white pepper, and the higher risk of losing the entire crop to birds or to the weather, this type of pepper is more expensive to buy than black pepper.

Sorting/threshing

After harvest the pepper berries are removed from the stems either by hand or by beating with sticks (threshing) or by using a minim mechanical thresher. The stems are separated out and discarded.

Scalding/blanching

The pepper berries are blanched by placing in boiling water for about 10 minutes which causes them to turn dark brown or black in about an hour. Blanching accelerates the drying and browning of the berries, but the cost of fuel for heating water may be prohibitive for the very small scale processor. After scalding they are dried.

Drying

This is the most important part of the process as it affects the quality of the final product. It is important to dry the peppercorns rapidly so that mould does not begin to grow on the berries during drying. To obtain the full black colour of dried pepper, it needs to be dried in direct sunshine. This can be achieved by drying in the sun, using a solar drier or in a combined solar drier and wood burning drier. Pepper berries should be dried until they are black and winkled and have a final moisture content of 8-10% to prevent the growth of mould.

Sun drying. Traditionally, pepper berries are spread on a concrete floor to dry using the natural heat from the sun. The best drying surfaces to use are bamboo mats coated with fenugreek paste, concrete floors or high density black polythene, which give a better quality and cleaner final product. The berries should be raked several times a day to turn them over and allow them to dry fully. Sun drying takes anything from 7 to 10 days depending upon the local climate and the density of the pile of berries.





Solar drying. The use of a solar dryer should improve the quality of the dried peppercorns as it is a cleaner, more controlled environment. The simplest type of solar dryer is the cabinet dryer which can be constructed locally from available materials such as bamboo, coir fibre or nylon weave.

Wood-fired dryer. During the wet season or at times of high humidity, it is not practical to use a solar dryer or to dry in the sun. A mechanical dryer, such as a wood-fired dryer should be used. A combination wood-burning and solar dryer such as the one shown in figures 1-3 has been used in Sri Lanka.

For further information see the Practical Action's Technical Briefs on drying.

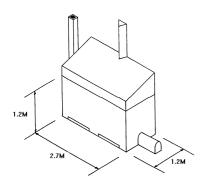


Figure 3: Combination wood and solar dryer, complete with solar cover.

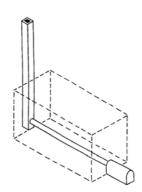


Figure 2: Wood burner and chimney.

Grading

Pepper is graded by size, colour and relative density. Colour grading is done by hand. Small machines are available for grading pepper according to the size or relative density of the peppercorns.

Grinding

Grinding can be a method of adding value to a product. However, it is usually not advisable to grind spices as this makes them more vulnerable to spoilage. The flavour and aroma compounds are not stable and will quickly disappear from ground products. The storage life of ground spices is much less than for the whole spices. It is very difficult for the consumer to judge the quality of a ground spice. It is also very easy for unscrupulous processors to contaminate the ground spice by adding other material. Therefore most consumers, from wholesalers to individual customers, prefer to buy whole spices.

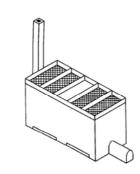


Figure 4: The drying cabinet

If the processor wishes to grind the peppercorn on site, they can choose between manual or mechanical grinders, depending upon the scale of the operation. A separate, well ventilated room should be available to house the mill or grinder as it will create a lot of dust.



Manual grinding mills are generally for the small-scale processor. They tend to be based on circular stones or plates that are turned against each other, crushing the peppercorns between the stones. With a good mill, an experienced processor can hand grind about 20kg pepper in an 8 hour day. However, this is very labour intensive, boring work. To make the process easier, the mill can be semi-mechanised by adding a treadle or bicycle wheel – this should enable the processor to grind up to 30kg a day. The fineness of grinding is determined by the distance between the grinding plates.

Mechanical grinding mills suitable for peppercorns include horizontal and vertical plate mills and hammer mills.

Packaging

Ground pepper must be packaged in polypropylene bags to prevent the loss of flavour. Polythene bas are not suitable as they allow the flavour components to be lost.

Whole peppercorns are packaged in moisture proof packets. Sealing machines can be used to seal the bags. Attractive labels should be applied to the products. The label needs to contain all relevant product and legal information – the name of the product, brand name (if appropriate), details of the manufacturer (name and address), date of manufacture, expiry date, weight of the contents, added ingredients (if relevant) plus any other information that the country of origin and of import may require (a barcode, producer code and packer code are all extra information that is required in some countries to help trace the product back to its origin). See the Practical Action Technical Brief on labelling for further information on labelling requirements.

Storage

Dried peppercorns must be stored in moisture-proof containers away from direct sunlight. The stored peppercorns should be inspected regularly for signs of spoilage or moisture. If they have absorbed moisture, they should be re-dried to a moisture content of 10%.

The storage room should be clean, dry, cool and free from pests. Mosquito netting should be fitted on the windows to prevent pests and insects from entering the room. Strong smelling foods, detergents and paints should not be stored in the same room.

Standards

	US Government requirements and ASTA	International Standards Organisation	British Standard
Moisture (%)	12.0	12.0	12.0
Extraneous matter (% by weight)	1.0	1.5	1.5
Lights (% by weight)	4.0	10.0	10.0
Pinheads (% by weight)	-	4.0	4.0

Equipment suppliers

This is a selective list of suppliers of equipment and does not imply endorsement by Practical Action.

This website includes lists of companies in India who supply food processing equipment. http://www.niir.org/directory/tag/z,.1b 0 32/fruit+processing/index.html





Practical Action Pepper processing

Dryers

Acufil Machines

S. F. No. 120/2, Kalapatty Post Office Coimbatore - 641 035 Tamil Nadu India

Tel: +91 422 2666108/2669909

Fax: +91 422 2666255

Email: acufilmachines@yahoo.co.in acufilmachines@hotmail.com

http://www.indiamart.com/acufilmachines/#

products

Bombay Engineering Works

1 Navyug Industrial Estate 185 Tokersey Jivraj Road Opposite Swan Mill, Sewree (W) Mumbai 400015 India

Tel: +91 22 24137094/24135959

Fax: +91 22 24135828 bomeng@vsnl.com

http://www.bombayengg.com/contact.html

Premium Engineers Pvt Ltd

Plot No 2009, Phase IV, GIDC Vatva. Ahmedabad 382445 India

Tel: +91 79 25830836 Fax: +91 79 25830965

Rank and Company

A-p6/3, Wazirpur Industrial Estate Delhi – 110 052

India

Tel: +91 11 7456101/27456102 Fax: +91 11 7234126/7433905

Rank@poboxes.com

www.teriin.org/tech cardamom.php

Threshing machines

Udaya Industries

Uda Aludeniya Weligalla Gampola Sri Lanka

Tel: +94 8 388586 Fax: +94 8 388909

Industrias Technologicas Dinamicas SA

Av. Los Platinos 228 **URB** industrial Infantas

Los Olivios Lima Peru

Tel: +51 14 528 9731 Fax: +51 14 528 1579

Ashoka Industries

Kirama Walgammulla Sri Lanka +94 71 764725

Kundasala Engineers

Digana Road Kundasala Kandy Sri Lanka

Tel: +94 8 420482

Alvan Blanch

Chelworth, Malmesbury Wiltshire SN16 9SG IJK

Tel: +44 1666 577333 Fax: +44 1666 577339 enquiries@alvanblanch.co.uk www.alvanblanch.co.uk

Mitchell Dryers Ltd

Denton Holme, Carlisle Cumbria CA2 5DU IJК

Tel: +44 1228 534433 Fax: +44 1228 633555 webinfo@mitchell-dryers.co.uk http://www.mitchell-dryers.co.uk/





Practical Action Pepper processing

Milling and grinding machines

Central Institute of Agricultural Engineering

Nabi Bagh Berasia Road Bhopal 462 038 Madhya Pradesh

India

Tel: +91 755 2737191 Fax: +91 755 2734016 director@ciae.res.in http://www.ciae.nic.in/

Gardners Corporation

158 Golf Links New Delhi 110003 India

Tel: +91 11 3344287/3363640

Fax: +91 11 3717179

Premium Engineers PVT Ltd

India (see above)

Rajan Universal Exports PVT Ltd

Post Bag no 250 162 Linghi Chetty Street Chennai 600 001

India

Tel: +91 44

25341711/25340731/25340751

Fax: +91 44 25342323 rajeximp@vsnl.com

http://rajeximp.com/rajeximp/contact.html

Kundasala Engineers

Sri Lanka (see above)

Alvan Blanch

UK (see above)

C S Bell Co

170 West Davis Street PO Box 291 Tiffin Ohio 44883 USA

Tel: +1 419 448 0791 Fax: +1 419 448 1203

Packaging and labelling machines

Acufil Machines

India (See above)

Gardners Corporation

India (See above)

Gurdeep Packaging Machines

Harichand Mill compound LBS Marg, Vikhroli Mumbai 400 079 India

Tel: +91 22 2578 3521/577 5846/579

5982

Fax: +91 22 2577 2846

MMM Buxabhoy & Co

140 Sarang Street 1st Floor, Near Crawford Market Mumbai India

Tel: +91 22 2344 2902 Fax: +91 22 2345 2532

yusufs@vsnl.com; mmmb@vsnl.com;

yusuf@mmmb.in

Narangs Corporation

India P-25 Connaught Place New Delhi 110 001 India

Tel: +91 11 2336 3547 Fax: +91 11 2374 6705

Orbit Equipments Pvt Ltd

175 - B, Plassy Lane Bowenpally Secunderabad - 500011, Andhra Pradesh

Tel: +91 40 32504222 Fax: +91 40 27742638

http://www.orbitequipments.com

Pharmaco Machines

Unit No. 4, S.No.25 A Opp Savali Dhaba, Nr.Indo-Max Nanded Phata, Off Sinhagad Rd. Pune - 411041

India

Tel: +91 20 65706009 Fax: +91 20 24393377

Rank and Company

India (see above)





Banyong Engineering

94 Moo 4 Sukhaphibaon No 2 Rd Industrial Estate Bangchan Bankapi Thailand

Tel: +66 2 5179215-9

John Kojo Arthur

University of Science and Technology Kumasi Ghana

Technology and Equipment Development Centre (LIDUTA)

360 Bis Ben Van Don St District 4 Ho Chi Minh City Vietnam

Tel: +84 8 940 0906 Fax: +84 8 940 0906

Alvan Blanch UK (see above)

Contacts

The following contacts should be able to provide further information:

Indian Institute of Spices Research (IISR)

Marikunnu PO, Calicut Kerala India 673012

Tel: +91 495 2731346 +91 495 2730294

parthasarathy@iisr.org; rdinesh@iisr.org

http://www.iisr.org/package/index.php?spice=pepper&body=Overview

Indian Institute of Technology (IIT) Bombay

Powai

Mumbai 400076

India

Tel: +91 22 2572 2545 Fax: +91 22 2572 3480

http://www.ircc.iitb.ac.in/webnew/

Further reading

Drying Practical Action Technical Brief
Spice processing Practical Action Technical Brief
Labeling food products Practical Action Technical Brief

This document was produced by Dr. S Azam Ali for Practical Action March 2007. Dr. S Azam-Ali is a consultant in food processing and nutrition with over 15 years experience of working with small-scale processors in developing countries.

Practical Action

The Schumacher Centre for Technology and Development

Bourton-on-Dunsmore

Rugby, Warwickshire, CV23 9QZ

United Kingdom

Tel: +44 (0)1926 634400 Fax: +44 (0)1926 634401

E-mail: inforserv@practicalaction.org.uk

Website: http://practicalaction.org/practicalanswers/

Practical Action is a development charity with a difference. We know the simplest ideas can have the most profound, life-changing effect on poor people across the world. For over 40 years, we have been working closely with some of the world's poorest people - using simple technology to fight poverty and transform their lives for the better. We currently work in 15 countries in Africa, South Asia and Latin