

**Research Article** 

## Diameter at Breast Height-Crown Width Prediction Models for Anogeissus Leiocarpus (DC.) Guill & Perr and Combretum Hartmannianum Schweinf.

Elmugheira M. Ibrahim<sup>(1)</sup> and Elmamoun H. Osman<sup>(2)</sup>

<sup>1</sup> College of Natural Resources and Environmental Studies-Department of Forestry, University of Bahri.

Khartoum- Sudan

Crossponding author E mail: <a href="mailto:elmugheira1984@yahoo.com">elmugheira1984@yahoo.com</a>

Telephone: +249911986534

<sup>2</sup> College of Natural Resources and Environmental Studies-Department of Forestry, University of Bahri.

Khartoum- Sudan

E mail: <u>elmamounosman@yahoo.co.uk</u> Telephone: +249911347139 (**Received:** May 24, 2014; **Accepted:** July 25, 2014)

ABSTRACT— This study was carried out at El-Nour Natural Forest Reserve, Rosaries district, Blue Nile State with objective of predicting Crown width from Diameter at Breast Height for Anogeissus leiocarpus (DC.) Guill & Perr, and Combretum hartmannianum Schweinf species. Five models for predicting crown width were tested for these two species. For each species, dbh, total height and crown width were recorded. DataFit-9 statistical package of the Oakdale Engineering was used to fit the selected models. Akaike's information criterion (AIC), adjusted coefficient of determination (Ra2), root mean squared error (RMSE), numerical and graphical analyses of the residuals were used for evaluating the models.

The results of the study showed that, all fitted models were found to give satisfactory results with  $Ra^2$  range of 0.65 to 0.74 and RMSE of 1.12 to 1.40. The AIC values range from 114.8 for *Combretum hartmannianum Schweinf* and to 356.4 for *Anogeissus leiocarpus (DC.) Guill & Perr.* The study concluded that, the crown width could be estimated by the mean of diameter at breast height as it is easy to measure for ground-based inventory and stand structure determination. The crown width-diameter models examined in this study produced reasonably precise estimates for crown width and could be used to predict the crown width of the species under consideration.

The study recommended that, Future research is needed with a greater variety of site and stand conditions in addition to a greater variety of tree sizes and ages. It should be noted that, the models used by this study were based on data collected from El-Nour Natural Forest Reserve in Blue Nile State; therefore, it should be used with caution outside this area.

*Index Terms* — Forest canopy, Tree crown, Crown width, Diameter at breast height, Non-linear regression and models evaluation.

### I. INTRODUCTION

Diameter at breast height and crown width are important tree characteristics where many of the forestry activities and processes were related with it, therefore any attempt that can improve the accuracy of measuring, predicting and analyzing these parameters should be taken into consideration. The crowns of trees have been subjected to much less study than their stems, primarily due to their lower marketable value. However, crown size, being closely related to the photosynthetic capacity of a tree, is an important parameter in studies of the growth of individual trees [1]. It is also very relevant in studies of the growth of stands due to the close correlation between crown size and stem diameter, and the 'packing' or density of trees in a stand [2].

Some parameters (e.g., diameter or age) are easy to measure with simple instruments and it is widely used by forest inventories. However, a number of studies have shown that other variables which are not so easily obtained are also good predictors of forest dynamics and they can improve the reliability of tools like growth and yield models. One of these parameters is crown size, which has received increasing attention as a mean to estimate tree growth [3].

In some studies tree crown diameter is well correlated with tree bole diameter, where it can be used for determining stand density and stocking relationships [4 - 10]. Same relationship was used by [4,11] for tree and stands volumes estimation.

Measurement of tree crown width is more difficult and more time consuming than that of Diameter at Breast Height (dbh) [12]. Crown width is used in tree and crown level growth-modelling systems, where simple competition indices are not available to adequately predict recovery from competition when a competitor is removed [13]. Crown width is also used in calculating competition indices based on crown overlap [14, 15] and predicting above ground biomass. Modern forest management requires precise, accurate, timely and complete forest information. Forest information can be acquired by forest inventory, which includes collection of individual tree parameters such as location, Diameter at Breast Height (dbh), tree height, tree crown size and tree species within a sampled forest plot, and also includes the derivation of forest stand measurements such as forest density, age, mean height, and crown closure, etc using statistical extrapolation of plot measurements [16]. Crown width models can be

formulated from open-grown trees or from stand grown trees [17].

Sudan natural forests [18]. In order to reduce the inventory cost and time, modelling of crown width-diameter at breast height can be used as proposed method to overcome the problem of higher inventory cost.

The objective of this study is to evaluate the performance of five predicting models for crown width-diameter at breast height (Cw-dbh) relationship for *Anogeissus leiocarpus (DC.) Guill & Perr,* and *Combretum hartmannianum Schweinf* in Blue Nile State, Sudan.

### II. MATERIALS AND METHODS

The present study was conducted in El-Nour Natural Reserved Forest which is posed in Blue Nile State, Sudan, between longitudes  $11^{\circ} 48^{1}19''$  N and  $11^{\circ}53'30''$  N and latitudes  $34^{\circ} 28'$  $47^{//}$  E and  $34^0 32^{/} 35^{//}$  E with total area of about 11,100 feddan. The forest host more than 55 species dominated by Sterculia setigera, Combretum hartmannianum, Acacia seval, Terminalia brownii, Terminalia laxiflora, Anogeissus leiocarpus, Balanites aegyptiaca, Combretum micranthum and Lannea fruticosa [18]. The topography of El-Nour Forest is generally flat or semi-flat with cracky clay soil in northern-part and sandy soil in southern-part of the forest.

The selection of species for this study was principally based on the facts that, these two species are endangered woody plants in addition to their economic value and its uses by local communities around the forest. Anogeissus leiocarpus is used locally for fire wood, charcoal, local buildings, beams and rafters [19]. Its bark is also used for cough, rheumatism and bronchitis [20]. Combretum hartmannianum is one of the important Sudanese trees which have medicinal uses and high caloric value. This species is at risk of disappearing, as it has very low germination percentage (2% and less), which negatively affect the reforestation efforts of the tree [21]. It is used for Fire wood, charcoal, fence posts and framework of thatched houses. Some portions of the tree are used as perfume. [19]. Boiled leaves used to cure ascites : bark & leaves extract used for jaundice [20]. The wide uses of these two species in the area in the absence of proper natural regeneration, due to

High cost of inventory operations compared with it outcome value of harvested timber represented the main problem of overgrazing, wild fires and draught, has resulted in gradual depletion of these species especially in areas close to villages. Estimation of the present growing stock in such large area using the traditional inventory system is expected to be both uneconomic and time consuming. Taking all these facts in consideration it become necessary to find out cheapest and less time consuming alternatives like a dbh-Cw relationship as a base for using remote sensing and GIS techniques.

Selective sampling was used for data collection where each individual open grown tree was considered as a sample and dbh, total tree height and crown width (Cw) were recorded for all sampled trees. The dbh (cm) was measured over bark at 1.3m to the nearest millimetre by using tree calliper and diameter tape for larger trees (**Table 1**). Total tree height (m) was measured by using Suunto Clinometers' (**Tables 1**), while crown width (m) was measured in eight directions from the main bole (every  $45^0$  beginning with magnetic north) to the vertically projected edge of the crown (**Table 1**).

Five equations were selected for modelling the dbh-Cw relationship (**Table 2**), while DataFit-9 was used to fit these models [22]. Akaike's Information Criterion (AIC), adjusted coefficient of determination ( $Ra^2$ ), root mean squared error (RMSE), numerical and graphical analyses of the residuals were used for evaluating the models. Model resulting in the largest  $Ra^2$ , least RMSE, and smallest values of AIC and average bias was selected as the best model for the selected tree species [23]. For data analysis, the dbh and crown width were taken as independent and dependent variables respectively.

Five equations were selected for modelling the dbh-Cw relationship (**Table 2**), while DataFit-9 was used to fit these models [22]. Akaike's Information Criterion (AIC), adjusted coefficient of determination ( $Ra^2$ ), root mean squared error (RMSE), numerical and graphical analyses of the residuals were used for evaluating the models. Model resulting in the largest  $Ra^2$ , least RMSE, and smallest values of AIC and average bias was selected as the best model for the selected tree species [23]. For data analysis, the dbh and crown width were taken as independent and dependent variables respectively.

Species	Ν	Max	Min	Mean	S.dev	CV%
Diameter at bre	Diameter at breast height characteristics (cm)					
Anogeissus leiocarpus	255	70.2	19.5	39.61	2.711	6.84
Combretum hartmannianum	205	68	8	34.2	12.42	36.32
Total tree height characteristics (m)						
Anogeissus leiocarpus	255	23.5	6.5	13.1	2.707	20.66
Combretum hartmannianum	205	24	4.5	13	3.864	29.72
Crown width characteristics (m)						
Anogeissus leiocarpus	255	21	4.75	9.862	2.711	27.49
Combretum hartmannianum	205	15.5	1.5	7.74	3.096	40

Table 1. Diameter, height and crown width characteristics

Code	Function form	Reference
M 1	$Cw = b_0 + b_1 * dbh$	[8]
M 2	$Cw = b_0 * b_1^{dbh}$	[17]
M 3	$Cw = b_0 * dbh^{b1}$	[17]
M 4	$Cw = (dbh) / (b_0 + b_1 dbh)$	[24]
M 5	$Cw = b_0 + b_1 * dbh +$	[24]

Table 2. Regression models

# Cw: Crown width, dbh: diameter at breast height, $b_0$ , $b_1$ , $b_2$ and $b_3$ are equation parameters.

### III. RESULTS AND DISCUSSION

193

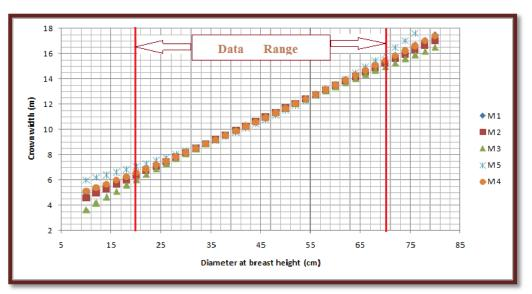
For data analysis, the dbh was taken as the independent variable, while the crown width was taken as the dependent variable. **Table 3** and **Table 4** show, the regression parameter estimates and fit statistics for the five tested models, while, **Fig. 1** and **Fig. 4** describe the crown width curves predicted by the same models, and **Fig. 2** and **Fig. 5** illustrated the curves of top three models for *Anogeissus leiocarpus* and *Combretum hartmannianum* respectively. **Fig.3** and **Fig.6** represented the residual plots of one top model for each species.

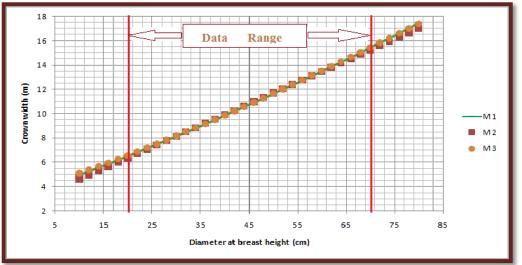
Generally, all fitted models gave acceptable results with  $Ra^2$  range from 0.6494 to 0.6661 and RMSE of 1.4074 to 1.4183 for

Anogeissus leiocarpus, and 0.7141 to 0.7409 and 1.1165 to 1.2231 for Combretum hartmannianum. The AIC values range from 114.8 to 168.1 for Combretum hartmannianum and 348.6 to 356.4 for Anogeissus leiocarpus.

Models Statistics (n = 255)			Coefficient Estimates						
Code	$R^2$	Ra <sup>2</sup>	RMSE	AIC	Р	Value	S	t-ratio	Prob(t)
M 1	0.6682	0.6661	1.4074	348.6	$b_0$	2.7892	0.4898	5.6942	0.0000
	0.0002 0.0001 1.4074 540.0	5 10.0	<b>b</b> <sub>1</sub>	0.1776	0.0119	14.925	0.0000		
M 2	0.6657	0.6636	1.4091	349.8	$b_0$	0.6776	0.1225	5.5321	0.0000
					<b>b</b> <sub>1</sub>	0.7285	0.0481	15.139	0.0000
M 3	0.6642	0.6620	1.4101	350.5	<b>b</b> <sub>0</sub>	5.0597	0.2393	21.143	0.0000
					<b>b</b> <sub>1</sub>	1.0165	0.0011	962.12	0.0000
M 5		0.6616	1.4165	352.3	$b_0$	3.4874	1.4711	2.3621	0.0189
	0.6640				$b_1$	0.1436	0.0686	2.0857	0.0380
					<b>b</b> <sub>2</sub>	0.0004	0.0008	0.5014	0.6165
M 4	0.6516	0.6494	1.4183	356.4	$b_0$	4.6881	0.3310	14.166	0.0000
101 4					<b>b</b> <sub>1</sub>	0.1975	0.0079	24.861	0.0000
	Table 4. Parameter estimates and fit statistics for Combretum hartmannianum								
Models Statistics (n = 255)				<b>Coefficient Estimates</b>					
Code	$\mathbf{R}^2$	Ra <sup>2</sup>	RMSE	AIC	Р	Value	S	t-ratio	Prob(t)
M 2	0.7439	39 0.7409	1.1165	114.76	<b>b</b> <sub>0</sub>	0.8368	0.3746	2.2336	0.0266
					$b_1$	0.2017	0.0103	19.599	0.0000
M 1	1 0.7427 0.7398 1.1172 115.40	115 40	<b>b</b> <sub>0</sub>	0.9008	0.1538	5.8555	0.0000		
1,1 1		110.10	$b_1$	0.6175	0.0500	12.360	0.0000		
M 5	0.7259	0.7225	1.1250	145.87	<b>b</b> <sub>0</sub>	0.1938	0.7540	0.2570	0.7975
					$b_1$	0.2454	0.0457	5.3729	0.0000
					$b_2$	0006	0.0007	9827	0.3270
M 4	0.7172	0.7141	1.1325	148.43	<b>b</b> <sub>0</sub>	5.2341	0.3735	14.0146	0.0000
					$b_1$	0.2004	0.0095	21.0091	0.0000
M 3	0.7160	0.7141	1.2231	168.10	<b>b</b> <sub>0</sub>	3.2963	0.1960	16.8217	0.0000
					<b>b</b> <sub>1</sub>	1.0241	0.0014	723.963	0.0000

Table 3. Parameter estimates and fit stat	istics for Anogeissus leiocarpus
---	----------------------------------







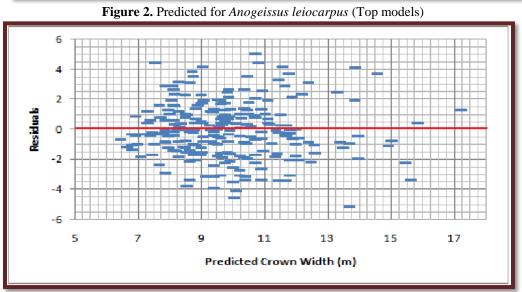
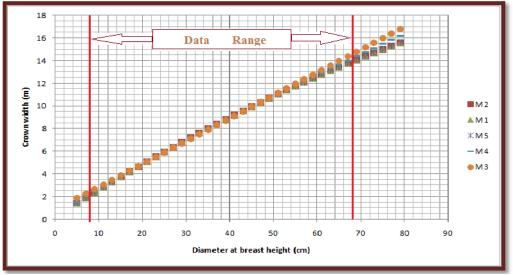
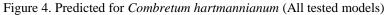


Figure 3. Residual plot for Anogeissus leiocarpus





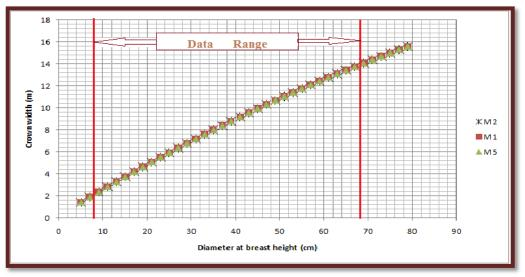


Figure 5. Predicted for Combretum hartmannianum (Top models)

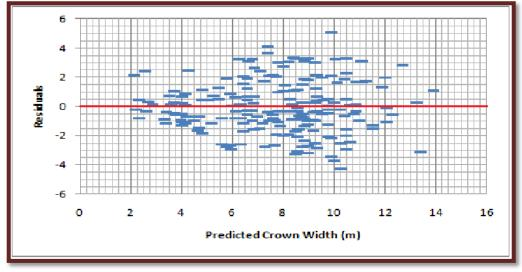


Figure 6. Residual plot for Combretum hartmannianum

Generally, among all tested models, M1 and M2 show higher performance for both two species (**Tables 3 and 4**), (**Figures 1 and 4**). The highest Ra<sup>2</sup> value was obtained in model (M2) in case of *Combretum hartmannianum* (Ra<sup>2</sup> = 0.7409), (**Table 4**), and the lowest Ra<sup>2</sup> was obtained in model (M4) in case of *Anogeissus leiocarpus* (Ra<sup>2</sup> = 0.6494), (**Table 3**).

Models M2 and M1 were present in both two species among the best three models for two species but in different ranking order. Most of the three best models for the two species consist of two parameters ( $b_0$  and  $b_1$ ) except M5 in case of *Combretum hartmannianum* which mean that, the two parameter equations were more efficient than their counterparts. All parameters were statistically significant (p <0.0001). These findings were consistent with that concluded by previous research [2, 8, 12, 9, 25].

**Figures 2 and 5** represent the crown width predicted curves produced by the top three models for *Anogeissus leiocarpus* and *Combretum hartmannianum* respectively. These crown curves indicated that, all top three models performed well within the data range. The *Combretum hartmannianum* curves produced almost the same curve where they appeared as one curve, such trend could be referred to the general form of *Combretum hartmannianum* in El-Nour forest where it characterized by spherical crown shape for open-grown trees.

### **IV. CONCLUSIONS**

This study concluded that, the crown width can easily be predicted from diameter at breast height with high accuracy (RMSE of about 1.5mm) and precision. These models can be useful in predicting crown width from forest inventories for stocking guideline development, growth models, remote sensing/stand volume estimation, and wildlife suitability index models that used crown characteristics.

Future research is needed with a greater variety of site and stand conditions in addition to a greater variety of tree sizes and ages. It should be noted that, the models developed by this study were based on data collected from El-Nour Natural Forest Reserve in Blue Nile State; therefore, it should be used with caution outside this area.

#### REFERENCES

- [1] Mugo, J. M., Njunge, J. T., Malimbwi, R. E., Kigomo, B. N., Mwasi, B. N., and Muchiri, M. N. (2011). Models for predicting stem diameter from crown diameter of open-grown trees in Sondu-Nyando River Catchment, Kenya. Asian Journal of Agricultural Sciences 3(2): 119-126.
- [2] Hemery, G.E., Savill P.S., and Pryor S.N, (2005). Applications of the crown diameter stem diameter relationship for different species of broadleaved trees. Forest Ecol. Manage., 215(3): 285-294.
- [3] **Bragg DC** (2001). A local basal area adjustment for crown width prediction. North. J. Appl. For. 18:22-28.
- [4] Gering, LR and DM May. (1995). The relationship of diameter at breast height and crown diameter for four species groups in Hardin County, Tennessee. South. Journal of Applied Forestry 19:177-181.

- [5] Kigomo, B.N., P.S Savill and S. Wodell, (1990). Forest composition and its regeneration dynamics: A case study of semi-deciduous tropical forests in Kenya. Afr. J. Ecol., 28: 174-188.
- [6] Kigomo, B.N., (1991). Crown and bole diameter relationship in *Brachyleana huillensis* and its application to silvicultural interventions. E. Afr. Agric. Forest. J., 57(1): 67-73.
- [7] Kigomo, B.N., (1998). Morphological and growth characteristics in *Brachyleana huillensis* (Muhugu); some management considerations. Kenya J. Sci. (Series B), 11(1-2): 11-20.
- [8] Lockhart, B.R., C. Robert, J.R. Weih and M.S. Keith, (2005). Crown radius and diameter at breast height relationships for six bottomland hardwood species. J. Arkansas Acad. Sci., 59: 110-115.
- [9] Dawkins, H.C., (1963). Crown diameters: their relation to bole diameter in tropical forest trees. Common W. Forest. Rev., 42: 318-333.
- [10] Goelz, J.C.G., (1996). Open-grown crown radius of eleven bottomland hardwood species: prediction and use in assessing stocking. South. J. Appl. For., 20: 156-161.
- [11] Bonnor, G.M., (1968). Stem diameter estimates from crown width and tree height. Common W. Forest. Rev., 47: 8-13.
- [12] Avsar, M. O. (2004). The relationships between diameter at breast height, tree height and crown diameter in Calabrain pines (*Pinus brutia Ten.*) of Baskonus Mountain, Kahramanmaras, Turkey. Journal of Biological Sciences 4(4): 437-440.
- [13] Vanclay JK (1994). Modeling forest growth and yield. Applications to Mixed Tropical Forests. CAB International, Wallingford.
- [14] Biging GS, Dobbertin M (1992). A comparison of distance- dependent competition measures for height and basal area growth of individual conifer trees. For. Sci. 38:695-720.
- [15] Daniels RF, Burkhart HE, Clason TR (1986). A comparison of competition measures for predicting growth of loblolly pine trees. Can. J. For. Res. 16:1230-1237.
- [16] Maltamo, M., Malinen, J., Packalen, P. Suvanto, A., and Kangas, J. (2006b). Non-parametric estimation of stem volume using Laser scanning aerial photography and stand register data. Canadian Journal of Forest Research 36:426-436.
- [17] González, M. S., Cańellas, I., and Montero, G. (2007).Generalized height-diameter and crown diameter prediction models for Cork oak forests in Spain. Investigation Agraria: Sistemas Y Recursos Forestales, 16(1): 76-88.
- [18] El-Mugheira, M. I. (2014 a). Predicting Crown width and Total Tree Height from Diameter at Breast Height for Selected Naturally Open-Grown Tree Species in Blue Nile State, M. Sc thesis, University of Bahri, Khartoum, Sudan.
- [19] Osman, E. H., Idris, E. A., and El-Mugheira, M. I. (2013). Height-Diameter Prediction Models for Some Utilization Natural Tree Species. Journal of Forest Products and Industries. 2(2): 31-39.
- [20] Gibreel, H. H., Kordofani, M. A. I., Warrag, E. I., and Ahmed, H. O. (2013). Medicinal value and

ecotaxonomy of the flora of Blue Nile State-Sudan. Journal of Chemical and Pharmaceutical Research, 2013, 5(2):36-43.

- [21] Mai M. A. H., Sayda M. M., and Nada B. H. (2013). Determination of Germination Inhibitors in Fruits of Combretum hartmannianum Schweinf. Using Biochemical Assays. JONARES 1:19-22, June 2013.
- [22] Data fit version 9.0.59 (2008).Oakadale Engineering.UK. www.curve fitting.com.
- [23] Beal, D. J. (2005). SAS Code to Select the Best Multiple Linear Regression Model for Multivariate Data Using Information Criteria. Paper SA01\_05.

197

- [24] Sőnmez, T. (2009). Diameter at breast height-crown diameter prediction models for *Picea orientalis*. African Journal of Agricultural Research 4(3): 215-219.
- [25] El-Mugheira M. I. (2014b). Modelling the Relationship between Crown width and Diameter at Breast Height for Naturally grown Terminalia tree species. JONARES. 2(2):42-49, June 2014.